


# FINE PITCH SELF MATING CONNECTORS


(0.50 mm) .0197" PITCH

## **FEATURES & BENEFITS**

- Ten stack height options from 5.00 mm to 12.00 mm
- 0.50 mm, 0.635 mm or 0.80 mm pitches
- Audible click when mated
- Mating and unmating forces approximately
  4-6x greater than typical micro pitch connectors
- · Self-mating system reduces inventory cost
- Parallel, perpendicular and coplanar systems
- Shielded and lubricated options
- Severe Environment Testing qualified (LSHM); aligns with MIL-DTL-55302.
   Visit samtec.com/set









### **KEY SPECIFICATIONS**

INSULATOR MATERIAL	CONTACT MATERIAL	PLATING	OPERATING TEMP RANGE	CURRENT RATING	SMT COPLANARITY	LEAD-FREE SOLDERABLE
Black LCP	Phosophor Bronze	Au or Sn over 50 μ" (1.27 μm) Ni	-55 °C to +125 °C	LSHM: 2.0 A per pin LSS: 1.7 A per pin LSEM: 1.8 A per pin	(0.10 mm) .004" max	Yes







# (0.50 mm) .0197" PITCH • RUGGED HERMAPHRODITIC CONNECTORS



NO. PINS PER ROW

**LEAD** STYLE **PLATING** OPTION

TAIL OPTION

SHIELD OPTION

Polyimide

film Pick & Place Pad

05, 10, 20, 30, 40, 50

(Vertical) Specify LEAD **STYLE** from chart

(Right-angle) -01 = Standard

(Right-angle) -L1 = Lubricated

В

(1.00) .039

(1.50) .059

(2.50).098

(4.50) .177

= Gold flash on contact.

–L =10  $\mu$ " (0.25  $\mu$ m) Gold on contact, Matte Tin on tail

Matte Tin on tail

-DV = Vertical

-DH = Right-angle (Lead style –01

& -L1 only)

(Lead style –01 & –L1 only

-RH = Reverse Right-angle **-S** = With Shield

-N= Without Shield

-TR = (3.50 mm) .138" DIA Tape & Reel

> -FR = Full Reel Tape & Reel (must order maximum quantity per reel; contact Samtec for

quantity breaks)

**LSHM Board Mates: LSHM Cable Mates: HLCD** 

LEAD STYLE (STANDARD)

-02.5

-03.0

-04.0

-06.0



Α

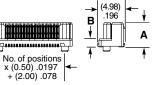
(3.95) .156

(4.45) .175

(5.45) .215

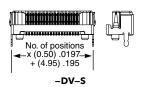
(7.45) .293

No. of positions x (0.50) .0197 + (4.70) .185



-DV-N





LEAD STYLE	MATED HEIGHT *
-02.5 & -02.5	(5.00) .196
-02.5 & -03.0	(5.50).217
-03.0 & -03.0	(6.00).236
-02.5 & -04.0	(6.50).256
-03.0 & -04.0	(7.00) .276
-04.0 & -04.0	(8.00).315
-02.5 & -06.0	(8.50).335
-03.0 & -06.0	(9.00).354
-04.0 & -06.0	(10.00) .394
-06.0 & -06.0	(12.00) .472

\*Processing conditions will affect mated height.



LEAD STYLE

-L2.5

-L3.0

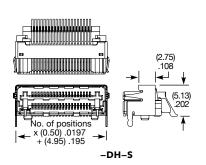
-14.0

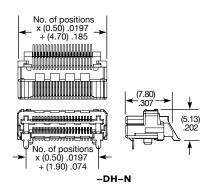
-L6.0

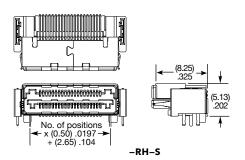


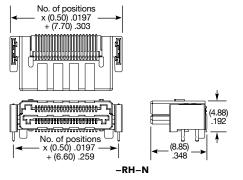
Severe Environment Testing qualified; aligns with MIL-DTL-55302. Visit samtec.com/set

Some lengths, styles and options are non-standard, non-returnable.









View complete specifications at: samtec.com?LSHM