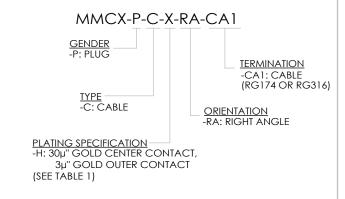
## **REVISION T**

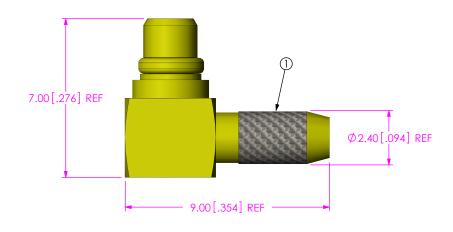
DO NOT SCALE FROM THIS PRINT

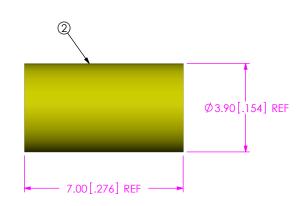


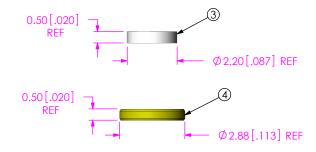
## **DESIGNED & DIMENSIONED** IN MILLIMETERS[INCHES]

TABLE 1		
ITEM	COMPONENT	-H
1	SUB ASSEMBLY	SUB-MMCX-P-C-HF-RA-CA1
2	FERRULE	MCX-FER-002-F
3	INSULATOR	MMCX-INS-001
4	CAP	MMCX-CAP-001-F









## NOTES:

- 1. REPRESENTS A CRITICAL DIMENSION.
- 2. CENTER CONTACT PUSHOUT FORCE: 26.69 N [6LB] MIN
- 3. NOTE DELETED. 4. NOTE DELETED.
- 5. PRODUCT TO BE PACKAGED PER PACKAGING STANDARD CO-RF-WI-3040-M.
- 6. NOTE DELETED.
- 7. NOTE DELETED. 8. NOTE DELETED.

## F:\DWG\MISC\MKTG\MMCX-P-C-X-RA-CA1-MKT.SLDDRW

DO NOT SCALE DRAWING

UNLESS OTHERWISE SPECIFIED, DIMENSIONS ARE IN MILLIMETERS [INCHES] TOLERANCES ARE:

DECIMALS ANGLES .X: ±0.3 [.01] .XX: ±0.13 [.005] 5 ° .XXX: ±0.051 [.0020]

CONTACT: BRASS DIELECTRIC: PTFE

SHELL, FERRULE, CAP: BRASS

THIS DOCUMENT CONTAINS CONFIDENTIAL AND PROPRIETARY INFORMATION AND ALL DESIGN,
MANUFACTURING, REPRODUCTION, USE, PATENT RIGHTS AND SALES RIGHTS ARE EXPRESSLY RESERVED BY SAMTEC, INC. THIS DOCUMENT SHALL NOT BE DISCLOSED. IN WHOLE OR PART, TO ANY UNAUTHORIZED PERSON OR ENTITY NOR REPRODUCED, TRANSFERRED OR INCORPORATED IN ANY OTHER PROJECT IN ANY MANNER WITHOUT THE EXPRESS WRITTEN CONSENT OF SAMTEC, INC.

PROPRIETARY NOTE

SHEET SCALE: 6:1

520 PARK EAST BLVD, NEW ALBANY, IN 47150 PHONE: 812-944-6733 FAX: 812-948-5047 e-Mail info@SAMTEC.com code 55322

MMCX R/A CABLE PLUG, RG174 & RG316-50 OHM

MMCX-P-C-X-RA-CA1

BY: R MUSSER

02/06/2008 | SHEET 1 OF 2

