# **REVISION**

# RECOMMENDED PCB LAYOUT FOR QMS-XXX-XX.XX-XX-D-DP-X-XXX-XX

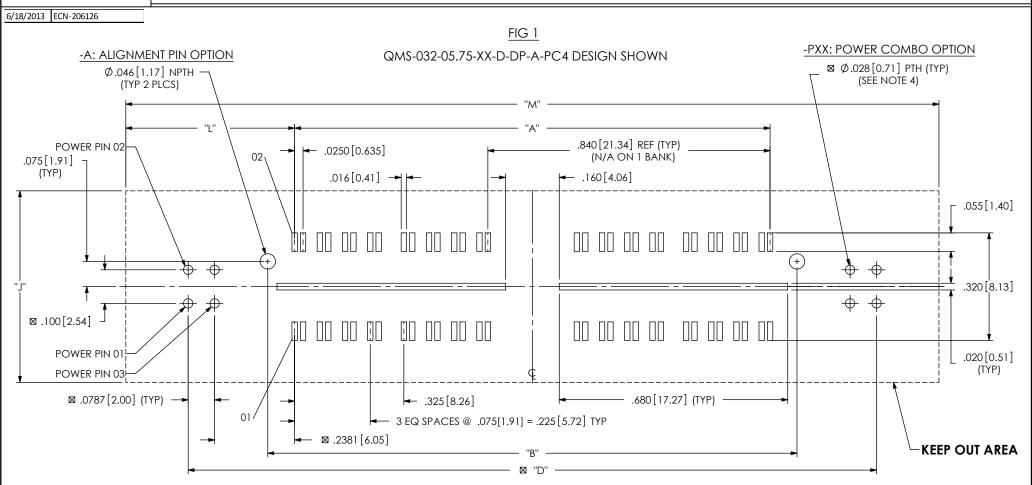


TABLE 1										
No OF POS PER ROW	OPTIONS	"A"	"B"	No OF BANKS	"D" ⊠	"J"	"L"	"M"		
	-PX4				1.209[30.71]		.518[13.16]	1.610[40.89]		
-016	-PX8	0.575[14.61]	.735[18.67]	1	1.524[38.71]	.570[14.48]	.675[17.14]	1.925[48.89]		
	BLANK						.248[6.30]	1.070[27.18]		
	-PX4				2.049[52.04]		.518[13.16]	2.450[62.23]		
-032	-PX8	1.415[35.94]	1.575[40.01]	2	2.364[60.05]	.570[14.48]	.675[17.14]	2.765[70.23]		
	BLANK						.248[6.30]	1.910[48.51]		
	-PX4				2.889[73.38]		.518[13.16]	3.290[83.57]		
-048	-PX8	2.255[57.28]	2.415[61.34]	3	3.204[81.38]	.570[14.48]	.675[17.14]	3.605[91.57]		
	BLANK						.248[6.30]	2.750[69.85]		
-064		3.095[78.61]	3.255[82.68]	4		.570[14.48]				
	BLANK						.248[6.30]	3.590[91.19]		
-080		3.935[99.95]	4.095[104.01]	5		.570[14.48]				
	BLANK						.248[6.30]	4.430[112.52]		

#### \* = NOT TOOLED

## □ = REQUIRED ON -PXX OPTIONS ONLY

#### NOTES:

- 1. ALL DIMENSIONS ARE SYMMETRIC ABOUT THE CENTERLINE.
- 2. NOTE DELETED.
- 3. DESIGNED IN ENGLISH.
  4. TO BE SOLDERED USING PASTE-IN-HOLE TECHNOLOGY.
- 5. FOR -SD/-DS OPTIONS, PLEASE REFER TO THE "XQXX WITH SCREW-DOWN OPTIONS" APPLICATION DRAWING.

#### PROPRIETARY NOTE

THIS DOCUMENT CONTAINS INFORMATION CONFIDENTIAL AND PROPRIETARY TO SAMTEC, INC. AND SHALL NOT BE REPRODUCED OR TRANSFERRED TO OTHER DOCUMENTS OR DISCLOSED TO OTHERS OR USED FOR ANY PURPOSE OTHER THAN THAT WHICH IT WAS OBTAINED WITHOUT THE EXPRESSED WRITTEN
CONSENT OF SAMTEC, INC.



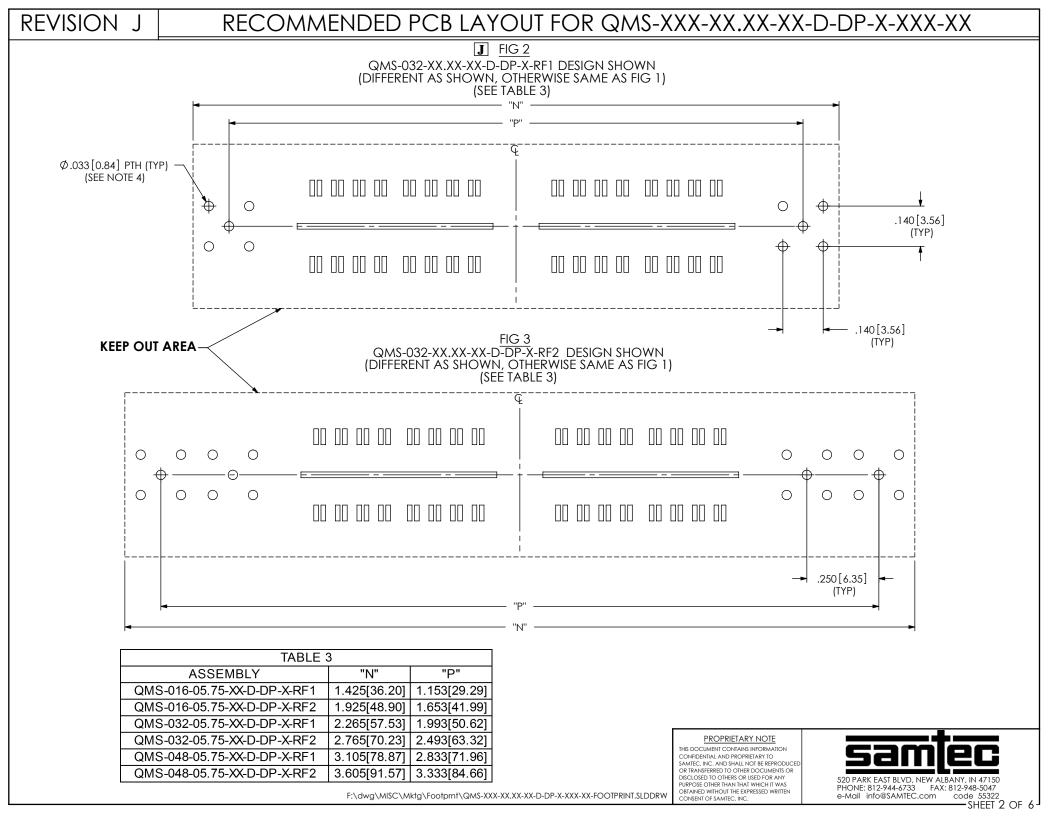


FIG 4
QMS-032-XX.XX-XX-D-DP-X-RT1 DESIGN SHOWN
(DIFFERENT AS SHOWN, OTHERWISE SAME AS FIG 1)
(SEE TABLE 4)

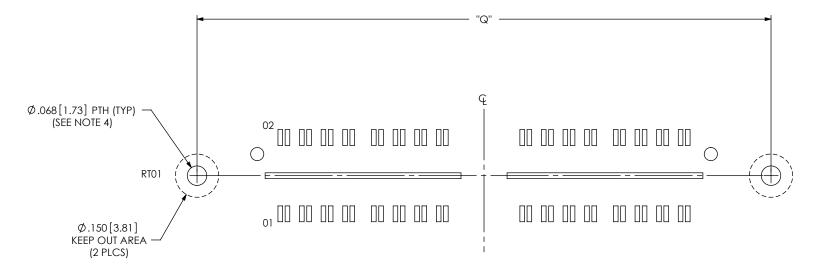


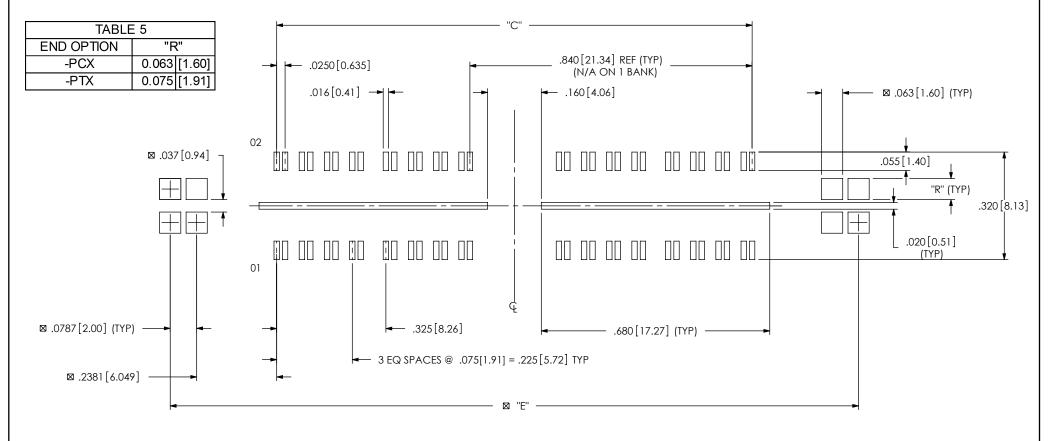
TABLE 4	
ASSEMBLY	"Q"
QMS-016-05.75-XX-D-DP-X-RT1	1.153 [29.29]
QMS-032-05.75-XX-D-DP-X-RT1	1.993 [50.62]
QMS-048-05.75-XX-D-DP-X-RT1	2.833 [71.96]
QMS-064-05.75-XX-D-DP-X-RT1	3.673 [93.29]

### PROPRIETARY NOTE

THIS DOCUMENT CONTAINS INFORMATION CONFIDENTIAL AND PROPRIETARY TO SAMTEC, INC. AND SHALL NOT BE REPRODUCED OR TRANSFERRED TO OTHER DOCUMENTS OR DISCLOSED TO OTHERS OR USED FOR ANY PURPOSE OTHER THAN THAT WHICH IT WAS OBTAINED WITHOUT THE EXPRESSED WRITTEN CONSENT OF SAMTEC, INC.



FIG 5 QMS-032-XX,XX-XX-D-DP-X-PC4 STENCIL DESIGN SHOWN



☑ = REQUIRED ONLY ON -PXX OPTION

TABLE 2								
No OF POS PER ROW	-PXX	"C"	No OF BANKS	"E"				
-016	-PX4	0.575[14.61]	1	1.209[30.71]				
-010	-PX8	0.575[14.01]		1.524[38.71]				
-032	-PX4	1.415[35.94]	2	2.049[52.04]				
	-PX8	1.410[00.94]		2.364[60.05]				
-048	-PX4	2.255[57.28]	3	2.889[73.38]				
-040	-PX8	2.230[37.20]	3	3.204[81.38]				
-064		3.095[78.61]	4					
		0.000[70.01]						
* -080		3.935[99.95]	5					
		0.000[00.00]						

\* = NOT TOOLED

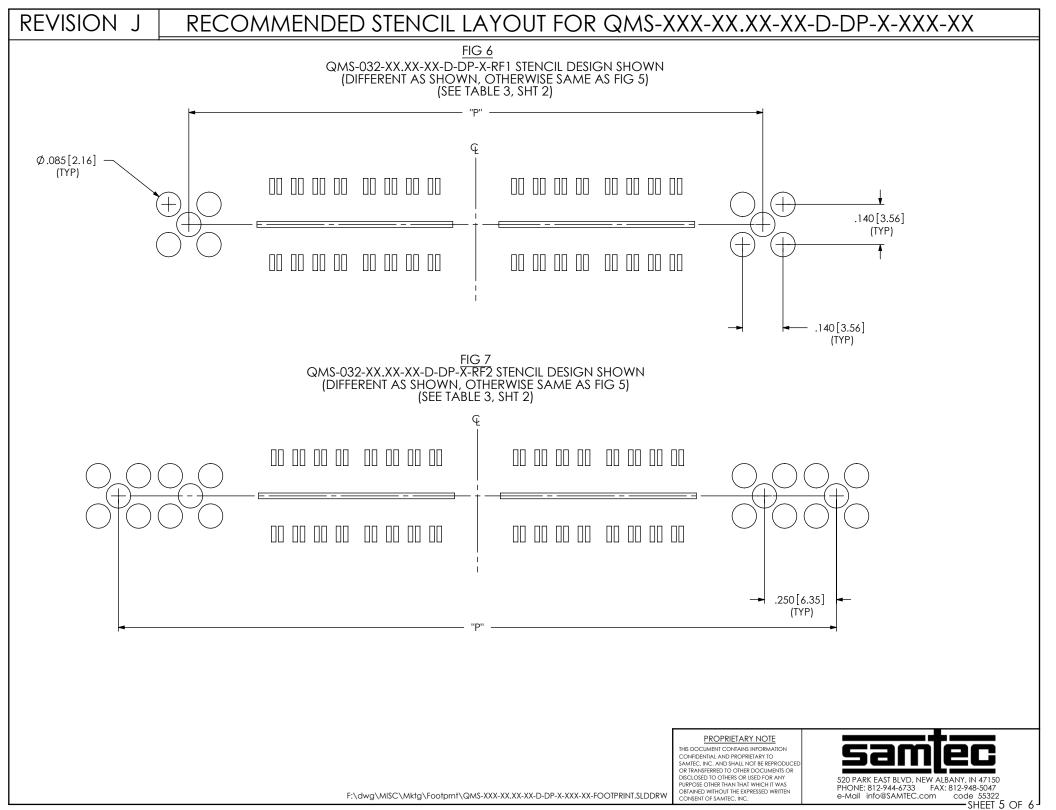
#### NOTES:

- 1. ALL DIMENSIONS ARE SYMMETRIC ABOUT THE CENTERLINE.
- 2. NOTE DELETED.
- 3. DESIGNED IN ENGLISH.
- 4. STENCIL TO BE .0060[0.152] THICK.

#### PROPRIETARY NOTE

THIS DOCUMENT CONTAINS INFORMATION CONFIDENTIAL AND PROPRIETARY TO SAMTEC, INC. AND SHALL NOT BE REPRODUCED OR TRANSFERRED TO OTHER DOCUMENTS OR DISCLOSED TO OTHERS OR USED FOR ANY PURPOSE OTHER THAN THAT WHICH IT WAS OBTAINED WITHOUT THE EXPRESSED WRITTEN CONSENT OF SAMTEC, INC.





IHIS DOCUMENT CONTAINS INFORMATION
CONFIDENTIAL AND PROPRIETARY TO
SAMTEC, INC. AND SHALL NOT BE REPRODUCED
OR TRANSFERRED TO OTHER DOCUMENTS OR
DISCLOSED TO OTHERS OR USED FOR ANY
PURPOSE OTHER THAN THAT WHICH IT WAS
OBTAINED WITHOUT THE EXPRESSED WRITTEN
CONSENT OF SAMTEC, INC.

