


FINE PITCH SELF MATING CONNECTORS


(0.50 mm) .0197" PITCH

FEATURES & BENEFITS

- Ten stack height options from 5.00 mm to 12.00 mm
- 0.50 mm, 0.635 mm or 0.80 mm pitches
- Audible click when mated
- Mating and unmating forces approximately
 4-6x greater than typical micro pitch connectors
- · Self-mating system reduces inventory cost
- Parallel, perpendicular and coplanar systems
- Shielded and lubricated options
- Severe Environment Testing qualified (LSHM); aligns with MIL-DTL-55302.
 Visit samtec.com/set









KEY SPECIFICATIONS

INSULATOR MATERIAL	CONTACT MATERIAL	PLATING	OPERATING TEMP RANGE	CURRENT RATING	SMT COPLANARITY	LEAD-FREE SOLDERABLE
Black LCP	Phosophor Bronze	Au or Sn over 50 μ" (1.27 μm) Ni	-55 °C to +125 °C	LSHM: 2.0 A per pin LSS: 1.7 A per pin LSEM: 1.8 A per pin	(0.10 mm) .004" max	Yes





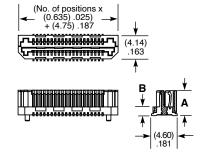
(0.635 mm) .025" PITCH • RUGGED HERMAPHRODITIC CONNECTORS





LEAD STYLE	A	В
-01	(4.45) .1752	(1.59) .0628
-02	(7.45) .2933	(4.59) .1808
-03	(5.45) .2146	(2.59) .1021

Specify LEAD = Gold flash STYLE on contact. Matte Tin on tail from chart =10 µ" (0.25 µm) Gold on contact, Matte Tin on tail



View complete specifications at: samtec.com?LSS

-K = (3.50 mm) .138" DIA Polyimide film Pick & Place Pad

-TR = Tape & Reel

-FR = Full Reel Tape & Reel (must order maximum quantity per reel; contact Samtec for quantity breaks)

LEAD STYLE	MATED HEIGHT *
-01 & -01	(6.00).236
-01 & -03	(7.00) .276
-03 & -03	(8.00) .315
-01 & -02	(9.00) .354
-02 & -03	(10.00) .394
-02 & -02	(12.00) .472

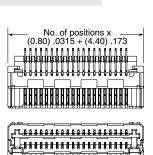
*Processing conditions will affect mated height.

(0.80 mm) .0315" PITCH • RUGGED HERMAPHRODITIC CONNECTORS



20, 30, 40, 50





-DH

Note: Some lengths, styles and options are non-standard, non-returnable.

Specify LEAD **STYLE** from chart

-F= Gold flash on contact, Matte Tin on tail

=10 μ" (0.25 μm) Gold on contact, Matte Tin on tail

-DV = Vertical

-DH = Right-angle (Lead style -01 only)

-K = (3.50 mm) .138" DIA Polyimide film Pick & Place Pad

-TR = Tape & Reel

-FR = Full Reel Tape & Reel (must order maximum quantity per reel; contact Samtec for quantity breaks)

STYLE	A	В
-01 (-DH only)	N/A	NA
-03.0	(4.45) .175	(1.50) .059
-04.0	(5.45) .215	(2.50) .098
-06.0	(7.45) .293	(4.50) .177

LEAD . -



No. of positions x (0.80) .0315 + (4.40) .173	

-DV

→ (4.98) .196 ←
B A

LEAD STYLE	MATED HEIGHT *
-03.0 & -03.0	(6.00) .236
-03.0 & -04.0	(7.00) .276
-04.0 & -04.0	(8.00) .315
-03.0 & -06.0	(9.00) .354
-04.0 & -06.0	(10.00) .394
-06.0 & -06.0	(12.00) .472

^{*}Processing conditions will affect mated height.

View complete specifications at: samtec.com?LSEM