

NOTES:

- 1. TAPE & REEL IS STANDARD PACKAGING.
- 2. NOTE DELETED.
- 3. ATTACH LABEL-4X2 TO EACH TAPE & REEL PACKAGE.
- 4. K-DOT PROVIDED AS STANDARD.
- 5. MEASURE BOTH OUTSIDE ROWS ONLY.
- 6. SEE SHEET 3 FOR PROCESSING INFORMATION.
- 7. ORDERS WILL BE PACKAGED ACCORDING TO THE SAMTEC PACKAGING EFFICIENCY STANDARDS (SPES) FOUND ON WWW.SAMTEC.COM

PROPRIETARY INFORMATION AND ALL DESIGN. MANUFACTURING, REPRODUCTION, USE, PATENT RIGHTS AND SALES RIGHTS ARE EXPRESSLY RESERVED BY SAMTEC, INC. THIS DOCUMENT SHALL NOT BE DISCLOSED. IN WHOLE OR PART, TO ANY UNAUTHORIZED PERSON OR ENTITY NOR REPRODUCED, TRANSFERRED OR INCORPORATED IN ANY
OTHER PROJECT IN ANY MANNER WITHOUT THE EXPRESS WRITTEN CONSENT OF SAMTEC, INC.

INSULATOR: LCP, COLOR: BLACK

DO NOT SCALE DRAWING SHEET SCALE: 4:1

520 PARK EAST BLVD, NEW ALBANY, IN 47150 PHONE: 812-944-6733 FAX: 812-948-5047 e-Mail_info@SAMTEC.com code 55322

DESCRIPTION

BY: B BLESSING

APF6 0.635MM SOCKET ARRAY ASSEMBLY

APF6-XXX-XX.X-XXX-XX-X-X-XR

5/26/2018 SHEET 1 OF 4

CONTACT: COPPER ALLOY

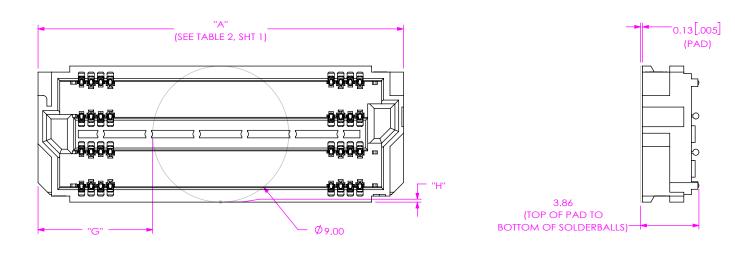


FIG 2
POLYIMIDE PAD
APF6-030-03.5-XXX-04-X SHOWN
(SOME CENTER FEATURES REMOVED FOR CLARITY)

TABLE 5													
N- OF	"G"												
-No. OF ROWS	-010	-020	-025	-030	-037	-040	-050	-060	-070	-080	-090	-100	"H"
-04													0.00 [0.000]
-06													2.30 [0.091]
-08	1.23 [0.049]	4.41 [0.174]	6.70 [0.264]	7.58 [0.299]	10.51 [0.414]	10.76 [0.424]	13.93 [0.549]	17.11 [0.674]	20.28 [0.799]	23.46 [0.924]	26.63 [1.049]	29.81 [1.174]	4.60 [0.181]
-10													6.90 [0.272]
-16													13.80 [0.543]



F:\DWG\MISC\MKTG\APF6-XXX-XX.X-XXX-XX-XX-XR-MKT.SLDDRW

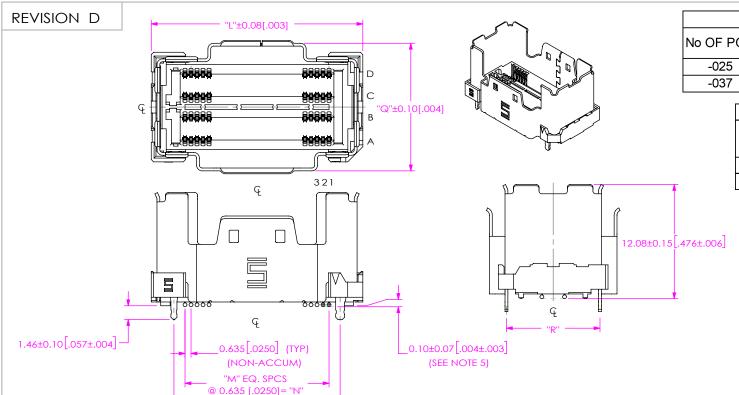


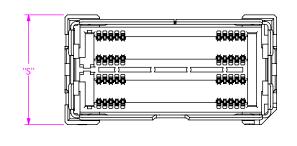
TABLE 9								
No OF POS	"L"		"M"	"N"		"P"		
-025	22.39	[.881]	24	15.24	[.600]	17.59	[.693]	
-037	30.01	[1.181]	36	22.86	[.900]	25.21	[.993]	

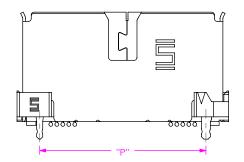
TABLE 10								
-No. OF	"O"	"R"	"S"					
ROWS	Q Q							
-04	13.50 [.531]	9.90 [.390]	11.60 [.457]					
-06	18.10 [.713]	14.50 [.571]	16.20 [.638]					

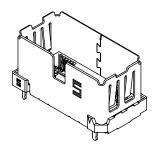
FIG 5

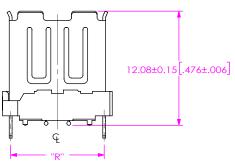
-L: SQUEEZE LATCH

APF6-025-03.5-XXX-04-X-L SHOWN
(SAME AS FIG 1, EXCEPT AS SHOWN)
(SOME CENTER FEATURES REMOVED FOR CLARITY)









PROPRIETARY NOTE
THIS DOCUMENT CONTAINS CONFIDENTIAL AND
PROPRIETARY INFORMATION AND ALL DESIGN,
MANUFACTURING, REPRODUCTION, USE, PATENT RIGHTS
AND SALES RIGHTS ARE EVRESSEY RESERVED BY SAMMEL,
INC. THIS DOCUMENT SHALL NOT BO DISCLOSES, IN WHOLE
OR PART, TO ANY UNAUTHORIZED PERSON OR ENTITY NOR
REPRODUCED, TRANSFERRED OR INCROPROATED IN ANY

REPRODUCED, TRANSFERRED OR INCORPORATED IN ANY OTHER PROJECT IN ANY MANNER WITHOUT THE EXPRESS WRITTEN CONSENT OF SAMTEC, INC.

SHEET SCALE: 5:2



520 PARK EAST BLVD, NEW ALBANY, IN 47150 PHONE: 812-944-6733 FAX: 812-948-5047 e-Mail info@SAMTEC.com code 55322

DESCRIPTION:

FIG. 6
-T: LOCKING TOOL
APF6-025-03.5-XXX-04-X-T SHOWN
(SAME AS FIG. 1 & FIG.5, EXCEPT AS SHOWN)
(SOME CENTER FEATURES REMOVED FOR CLARITY)

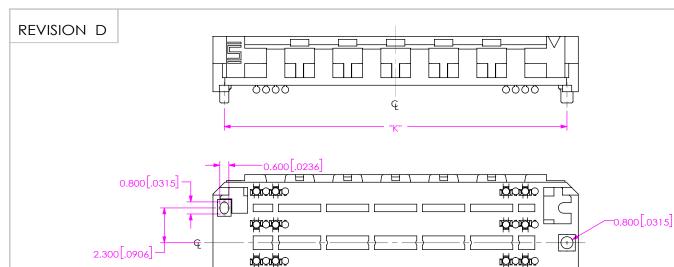
APF6 0.635MM SOCKET ARRAY ASSEMBLY

DWG. NO.

APF6-XXX-XX.X-XXX-XX-X-XR

BY: B BLESSING 5/26/2018 SHEET 3 OF 4

F:\DWG\MISC\MKTG\APF6-XXX-XX.X-XXX-XX-XX-XR-MKT.SLDDRW



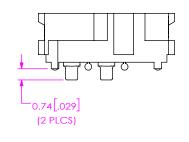
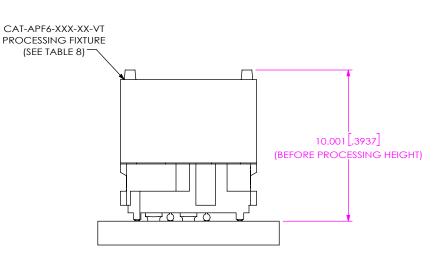


TABLE 7						
No OF POS	"K"					
PER ROW	K					
-010	9.97 [0.392]					
-020	16.32 [0.642]					
-030	22.67 [0.892]					
-040	29.02 [1.142]					
-050	35.37 [1.392]					
-060	41.72 [1.642]					
-070	48.07 [1.892]					
-080	54.42 [2.142]					
-090	60.77 [2.392]					
-100	67.12 [2.642]					

<u>FIG 3</u> -A: ALIGNMENT PIN APF6-030-03.5-XXX-04-X-A SHOWN (SAME AS FIG 1, EXCEPT AS SHOWN) (SOME CENTER FEATURES REMOVED FOR CLARITY)



<u>FIG 4</u> APF6-100-03.5-XXX-XX-X PROCESSING VIEW (CAT-APF6-XXX-XX-VT)

TABLE 8						
APF6 FIXTURE TOOLS						
PART NUMBER	POSITIONS	ROW				
CAT-APF6-100-04-VT	-100	-04				
CAT-APF6-100-08-VT	-100	-08				

NOTE:

FIG 4 DIMENSION 10.001 (TOP OF PCB TO TOP OF PROCESSING FIXTURE) INDICATES CONNECTOR/FIXTURE HEIGHT ON PCB TO GUARANTEE ENOUGH REFLOW OVEN WORKING SPACE, DIMENSION 10.001, PCB THINKNESS AND THE HEIGHT OF THE COMPONENTS ON THE OTHER SIDE OF THE BOARD NEED TO BE CONSIDERED.

