


CABLE ASSEMBLIES NOT SHOWN FOR CLARITY

FIG 4

BE40A-S-XXXX-X-2-10-XXXX SHOWN
CABLE ASSEMBLIES NOT SHOWN FOR CLARITY

__ 16.00[.630]





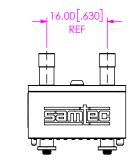


FIG 6

BE40A-S-XXXX-X-2-06-XXXX SHOWN

CABLE ASSEMBLIES NOT SHOWN FOR CLARITY

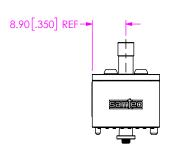


FIG 7 BE40A-S-XXXX-X-2-04-XXXX SHOWN CABLE ASSEMBLIES NOT SHOWN FOR CLARITY

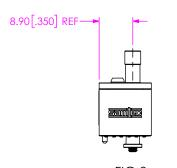


FIG 8

BE40A-S-XXXX-Z-2-03-XXXX SHOWN

CABLE ASSEMBLIES NOT SHOWN FOR CLARITY

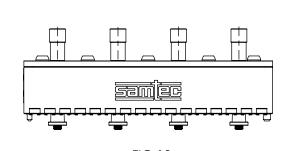


FIG 13 BE40A-M-XXXX-X-2-16-XXXX SHOWN (DIFFERENT AS SHOWN, OTHERWISE SAME AS FIG 2) CABLE ASSEMBLIES NOT SHOWN FOR CLARITY

SHEET SCALE.

* PROPRIETARY NOTE * THIS DOCUMENT CONTAINS CONFIDENTIAL AND PROPRIETARY INFORMATION AND ALL DESIGN, MANUFACTURING, REPRODUCTION, USE, PATENT RIGHTS AND SAIFS BIGHTS ABP EYEDRES BY SEMPLE BY SAMMED.

MANUFACTURING, REPRODUCTION, USE, PATENT RIGHTS
AND SALES RIGHTS ARE EXPRESSLY RESERVED BY SAMTEC,
INC. THIS DOCUMENT SHALL NOT BE DISCLOSED, IN WHOLE
OR PART, TO ANY UNITHORIZED PERSON OR ENTITY NO
REPRODUCED, TRANSFERRED OR INCORPORATED IN ANY
OTHER PROJECT IN ANY MANNER WITHOUT THE EXPRESS
WRITTEN CONSENT OF SAMTER INC

DO NOT SCALE DRAWING

SHEET SCALE: 1:1



520 PARK EAST BLVD, NEW ALBANY, IN 47150 PHONE: 812-944-6733 FAX: 812-948-5047 e-Mail info@SAMTEC.com code 55322

DESCRIPTION: 40GHz Bulls Eye GANGED ASSEMBLY

DWG. NO. BE40A-X-XXXX-X-X-XXXXX

BY:PETER D 3/16/2017 SHEET 2 OF 5

F:\DWG\MISC\MKTG\BE40A-X-XXXX-X-X-XXXX-MKT.SLDDRW

TABLE 1								
END OPTION	SERIES	GENDER	CONFIGURATION	PLATING			FIGURE	
				CENTER CONTACT	GROUND CONTACTS	CABLE BODY	FIGURE	
-92SP	2.92 MM	PLUG	STRAIGHT	30µ" GOLD	STAINLESS STEEL	2μ" GOLD	SHT 4, FIG 9	
-92SJ	2.92 MM	JACK	STRAIGHT	30µ" GOLD	STAINLESS STEEL	2μ" GOLD	SHT 4, FIG 10	
-24SP	2.4 MM	PLUG	STRAIGHT	30µ" GOLD	STAINLESS STEEL	2μ" GOLD	SHT 5, FIG 11	
-24SJ	2.4 MM	JACK	STRAIGHT	30µ" GOLD	STAINLESS STEEL	2μ" GOLD	SHT 5, FIG 12	

TABLE 2 - PHASE MATCHED PAIRS						
PAIR NO.	POSITION	POSITION				
1	A01	B01				
2	A02	B02				
3	A03	B03				
4	A04	B04				
5	A05	B05				
6	A06	B06				
7	A07	B07				
8	A08	B08				
9	A09	B09				
10	A10	B10				
11	A11	B11				
12	A12	B12				
13	A13	B13				
14	A14	B14				
15	A15	B15				
16	A16	B16				

TABLE 3								
No OF POSITIONS	"A"	"B"						
-03	13.80 [0.54	43] N/A						
-04	17.80 [0.70	01] 14.80 [0.583]						
-06	25.80 [1.01	16] 22.80 [0.898]						
-08	33.80 [1.33	31] 30.80 [1.213]						
-10	41.80 [1.64	46] 38.80 [1.528]						
-12	49.80 [1.96	61] 43.40 [1.709]						
-14	57.80 [2.27	76] 54.80 [2.157]						
-16	65.80 [2.59	91] 62.80 [2.472]						

CAUTION: EACH PAIR OF CABLES TO BE PHASE MATCHED PER CALLOUT. IF REWORKED, THE ENTIRE PAIR MUST BE REPLACED.

TABLE 4: FINAL ASSEMBLY LENGTH TOLERANCE		
LENGTH	TOLERANCE	
0152-0200 [5.98-7.87]	+3.0 [.12]/-0.0 [.00]	
0200-0500 [7.87-19.69]	+5.0 [.20]/-0.0 [.00]	
0500-9999 [19.69-43.30]	+10.0 [.40]/-0.0 [.00]	

* PROPRIETARY NOTE

THIS DOCUMENT CONTAINS CONFIDENTIAL AND
PROPRIETARY INFORMATION AND ALL DESIGN,
MANUFACTURING, REPRODUCTION, USE, PATENT RIGHTS
AND SALES RIGHTS ARE EXPRESSLY RESERVED BY SAMTEC,
INC. THIS DOCUMENT SHALL NOT BE DISCLOSED, IN WHOLE
OR PART, TO ANY UNAUTHORIZED PERSON OR ENTITY WAY
OTHER PROLIECT IN ANY MANNER WITHOUT THE EXPRESS
WRITTER CONSENT OF SAMTEC.

DO NOT SCALE DRAWING

SHEET SCALE: 1:1

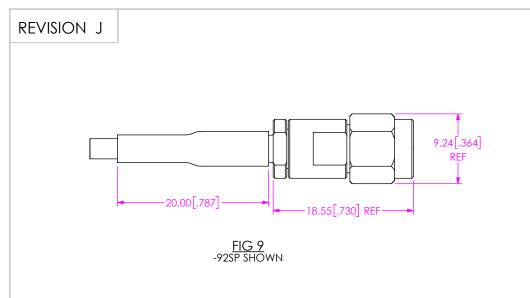


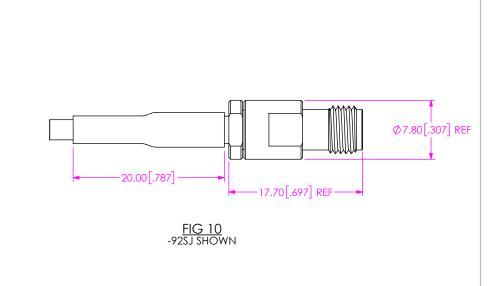
PHONE: 812-944-6733 FAX: 812-948-5047 e-Mail info@SAMTEC.com code 55322

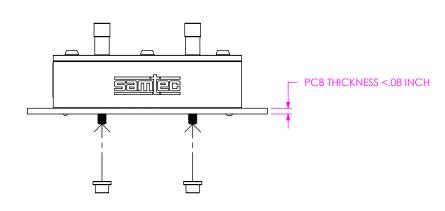
DESCRIPTION:

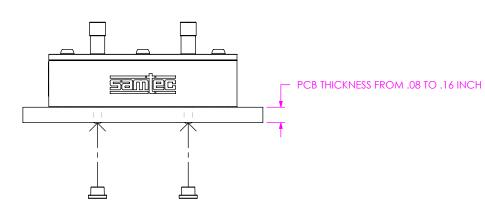
40GHz Bulls Eye[®]GANGED ASSEMBLY

BY: PETER D 3/16/2017 SHEET 3 OF 5









DIRECTION OF PCB NUTS

PROPRIETARY NOTE

*THIS DOCUMENT CONTAINS CONFIDENTIAL AND
PROPRIETARY INFORMATION AND ALL DESIGN,
MANUFACTURING, REPRODUCTION, USE, PATENT RIGHTS
AND SALES RIGHTS ARE EXPRESTLY RESERVED BY SAMTEC,
INC. THIS DOCUMENT SHALL NOT BE DISCLOSED, IN WHICH
OF PRAST, TO ANY UNAUTHORIZED PERSON OR ENTITY ON
REPRODUCED, TRANSFERRED OR INCORPORATED IN ANY
OTHER PROJECT IN ANY MANNER WITHOUT THE EXPRESS
WRITTEN CONSENT OF SAMTEC, INC.

DO NOT SCALE DRAWING

SHEET SCALE: 2:1



520 PARK EAST BLVD, NEW ALBANY, IN 47150 PHONE: 812-944-6733 FAX: 812-948-5047 e-Mail info@SAMTEC.com code 55322

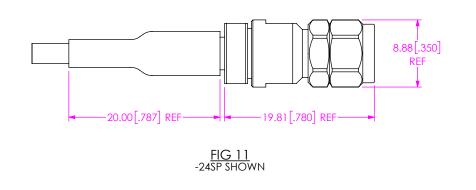
DESCRIPTION:

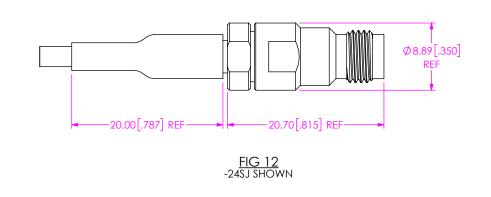
40GHz Bulls Eye GANGED ASSEMBLY

BY: PETER D 3/16/2017 SHEET 4 OF 5

F:\DWG\MISC\MKTG\BE40A-X-XXXX-X-X-XXXX-MKT.SLDDRW

** FOR INTERNAL USE ONLY - DO NOT DISTRIBUTE **
ANY CHANGES MADE TO NOMINAL DIMENSIONS OR PART CALLOUT MUST ALSO BE MADE ON THE FINISHED GOOD PRINT. **REVISION J**





PROPRIETARY NOTE

THIS DOCUMENT CONTAINS CONFIDENTIAL AND PROPRIETARY INFORMATION AND ALL DESIGN, MANUFACTURING, REPRODUCTION, USE, PATENT RIGHTS AND SALES RIGHTS ARE EXPRESSLY RESERVED BY SAMTEC, INC. THIS DOCUMENT SHALL NOT BE DISCLOSED, IN WHOLE OR PART, TO ANY UNAUTHORIZED PERSON OR ENTITY NOR REPRODUCED, TRANSFERRED OR INCORPORATED IN ANY
OTHER PROJECT IN ANY MANNER WITHOUT THE EXPRESS

DO NOT SCALE DRAWING

SHEET SCALE: 2:1



PHONE: 812-944-6733 FAX: 812-948-5047 e-Mail info@SAMTEC.com code 55322

DESCRIPTION:

40GHz Bulls Eye GANGED ASSEMBLY

BE40A-X-XXXX-X-X-XXXXX 3/16/2017 SHEET 5 OF 5 BY: PETER D

F:\DWG\MISC\MKTG\BE40A-X-XXXX-X-X-XXXX-MKT.SLDDRW