

NOTES:

- 1. DELETED.
- 2. BE40C-XXXX-X-XX-XXXX (CABLE ASSEMBLY) SOLD SEPARATELY.
- 3. CAT-EX-SCC-03 EXTRACTION TOOL SOLD SEPARATELY.

-2-16

4. ASSEMBLY PACKAGED IN INDIVIDUAL BAG

(BG-CCH) WITH LABEL (PL-BG-CCH) AFFIXED TO THE OUTSIDE OF BAG. NEED ANTI-STATIC BUBBLE WRAP TO PROTECT INTERPOSER FINGERS.

5

4

5

- 5. DELETED.
- 6. DELETED.
- 7. DELETED.
- 9. RECOMMEND PCB THICKNESS: .06 INCH .16 INCH (SEE SHEET 6).

UNLESS OTHERWISE SPECIFIED, DIMENSIONS ARE IN MILLIMETERS. TOLERANCES ARE: DECIMALS **ANGLES**

X.X: ±0.3 [.01] X.XX: ±0.13 [.005] X.XXX: ±0.051 [.0020]

PROPRIETARY NOTE THIS DOCUMENT CONTAINS CONFIDENTIAL AND PROPRIETARY INFORMATION AND ALL DESIGN, MANUFACTURING, REPRODUCTION, USE, PATENT RIGHTS
AND SALES RIGHTS ARE EXPRESSLY RESERVED BY SAMTEC, INC. THIS DOCUMENT SHALL NOT BE DISCLOSED. IN WHOLI OR PART, TO ANY UNAUTHORIZED PERSON OR ENTITY NOF REPRODUCED, TRANSFERRED OR INCORPORATED IN ANY OTHER PROJECT IN ANY MANNER WITHOUT THE EXPRESS

SHEET SCALE: 3:2

DESCRIPTION:

e-Mail info@SAMTEC.com 40 GHz Bulls Eye[®] HEADER

PHONE: 812-944-6733

520 PARK EAST BLVD, NEW ALBANY, IN 47150

DWG. NO.

BE40B-J-X-XX

3/13/2017 | SHEET 1 OF 6

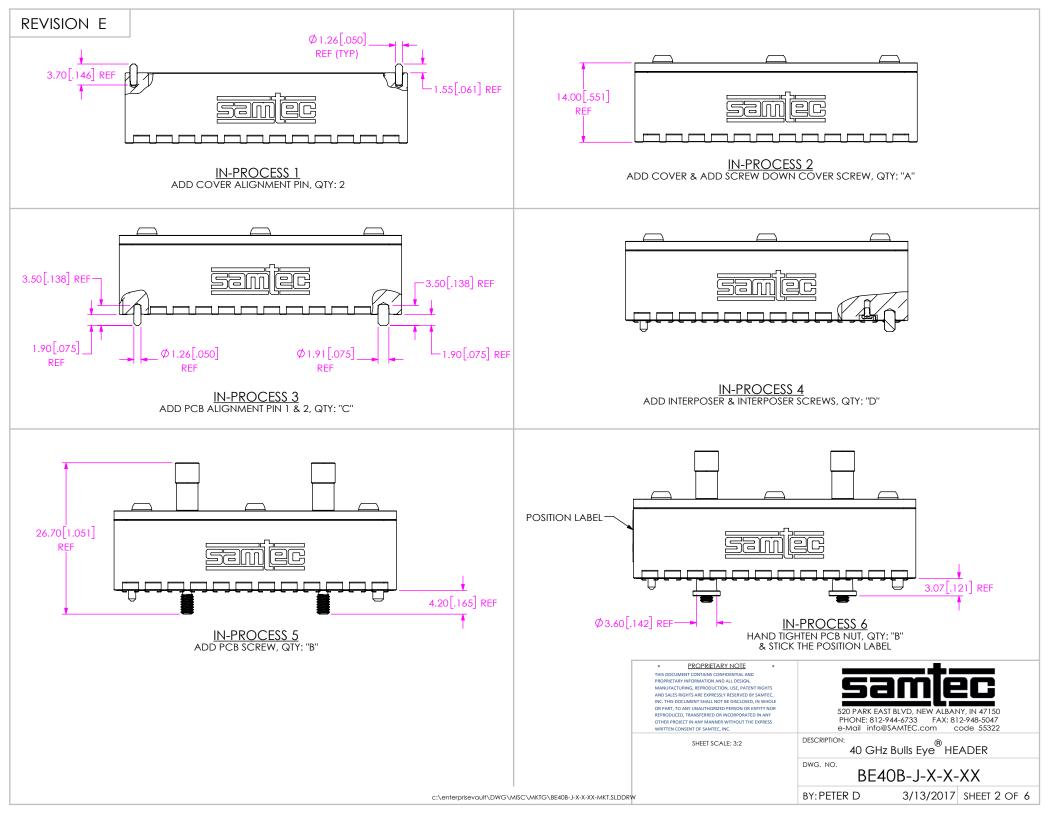
FAX: 812-948-5047

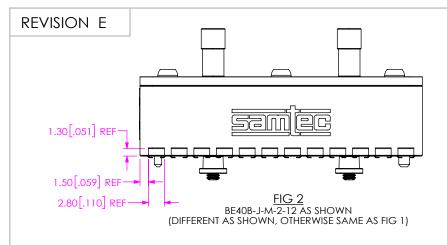
PLATING: GOLD FLASH/ 100u"-200u" Ni ALIGNMENT PINS, SCREWS: STAINLESS STEEL c:\enterprisevault\DWG\MISC\MKTG\BE40B-J-X-X-XX-MKT.SLDDRW

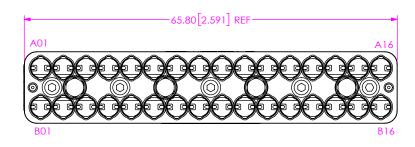
HOUSING, COVER, SCREWS, NUTS: BRASS

DO NOT SCALE DRAWING

BY: PETER D







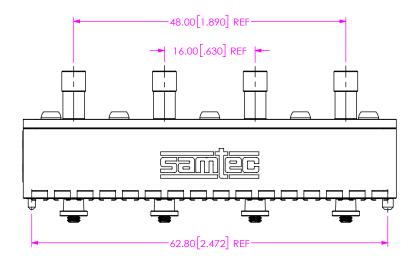
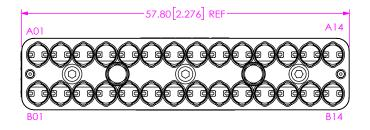


FIG 3

BE40B-J-M-2-16 AS SHOWN
(DIFFERENT AS SHOWN, OTHERWISE SAME AS FIG 1)



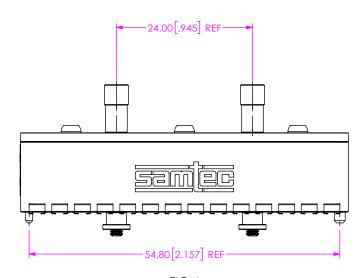


FIG 4
BE40B-J-M-2-14 AS SHOWN
(DIFFERENT AS SHOWN, OTHERWISE SAME AS FIG 1)

PROPRIETARY NOTE PROPRIETARY INFORMATION AND ALL DESIGN, MANUFACTURING, REPRODUCTION, USE, PATENT RIGHTS AND SALES RIGHTS ARE EXPRESSLY RESERVED BY SAMTEC, INC. THIS DOCUMENT SHALL NOT BE DISCLOSED, IN WHOLE OR PART, TO ANY UNAUTHORIZED PERSON OR ENTITY NOR REPRODUCED, TRANSFERRED OR INCORPORATED IN ANY OTHER PROJECT IN ANY MANNER WITHOUT THE EXPRESS WRITTEN CONSENT OF SAMTEC, INC.

520 PARK EAST BLVD, NEW ALBANY, IN 47150 PHONE: 812-944-6733 FAX: 812-948-5047 e-Mail info@SAMTEC.com code 55322

SHEET SCALE: 3:2

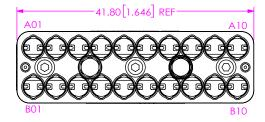
DESCRIPTION: 40 GHz Bulls Eye® HEADER

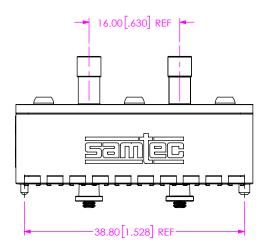
DWG. NO.

BE40B-J-X-X-XX

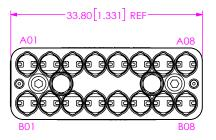
BY: PETER D

3/13/2017 SHEET 3 OF 6





<u>FIG 5</u> BE40B-J-M-2-10 AS SHOWN (DIFFERENT AS SHOWN, OTHERWISE SAME AS FIG 1)



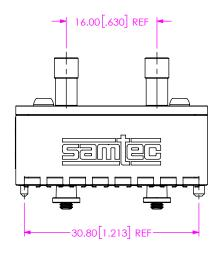


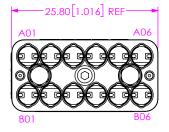
FIG 6 BE40B-J-M-2-08 AS SHOWN (DIFFERENT AS SHOWN, OTHERWISE SAME AS FIG 1)

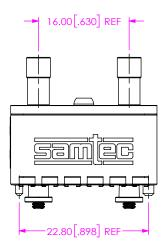
PROPRIETARY NOTE THIS DOCUMENT CONTAINS CONFIDENTIAL AND PROPRIETARY INFORMATION AND ALL DESIGN, MANUFACTURING, REPRODUCTION, USE, PATENT RIGHTS AND SALES RIGHTS ARE EXPRESSLY RESERVED BY SAMTEC, INC. THIS DOCUMENT SHALL NOT BE DISCLOSED, IN WHOLE OR PART, TO ANY UNAUTHORIZED PERSON OR ENTITY NOR 520 PARK EAST BLVD, NEW ALBANY, IN 47150 PHONE: 812-944-6733 FAX: 812-948-5047 e-Mail info@SAMTEC.com code 55322 REPRODUCED, TRANSFERRED OR INCORPORATED IN ANY
OTHER PROJECT IN ANY MANNER WITHOUT THE EXPRESS DESCRIPTION: SHEET SCALE: 3:2 40 GHz Bulls Eye BHEADER

BY: PETER D

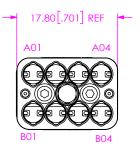
DWG. NO. BE40B-J-X-X-XX

3/13/2017 SHEET 4 OF 6





<u>FIG 7</u> BE40B-J-M-2-06 AS SHOWN (DIFFERENT AS SHOWN, OTHERWISE SAME AS FIG 1)



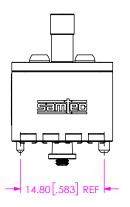


FIG 8

BE40B-J-M-2-04 AS SHOWN
(DIFFERENT AS SHOWN, OTHERWISE SAME AS FIG 1)

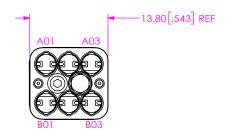




FIG 9 BE40B-J-M-2-03 AS SHOWN (DIFFERENT AS SHOWN, OTHERWISE SAME AS FIG 1)

PROPRIETARY NOTE

PROPRIETARY INFORMATION AND ALL DESIGN,
MANUFACTURING, REPRODUCTION, USE, PATENT RIGHTS
AND SALES RIGHTS ARE EXPRESSLY RESERVED BY SAMTEC,
INC. THIS DOCUMENT SHALL NOT BE DISCLOSED, IN WHOLE
OF PART, TO ANY UNAUTHORIZED PERSON OR ENTITY NOR
REPRODUCED, TRANSFERRED OR INCORPORATED IN ANY
OTHER PROJECT IN ANY MANNER WITHOUT THE EXPRESS
WRITTEN CORSENT OF SAMTEC, INC.

samtec

520 PARK EAST BLVD, NEW ALBANY, IN 47150 PHONE: 812-944-6733 FAX: 812-948-5047 e-Mail info@SAMTEC.com code 55322

SHEET SCALE: 3:2

DESCRIPTION:

40 GHz Bulls Eye® HEADER

DWG. NO.

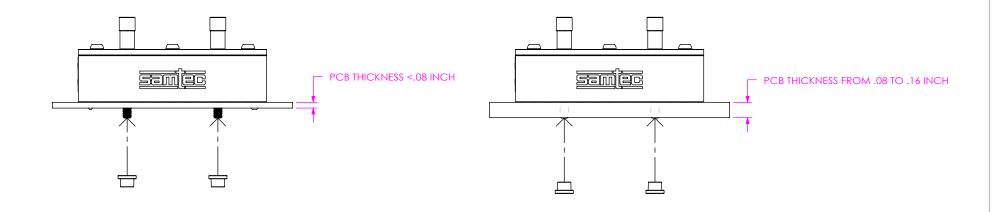
BE40B-J-X-X-XX

BY: PETER D


3/13/2017 SHEET 5 OF 6

c:\enterprisevault\DWG\MISC\MKTG\BE40B-J-X-X-XX-MKT.SLDDRW





DIRECTION OF PCB NUTS



c:\enterprisevault\DWG\MISC\MKTG\BE40B-J-X-X-XX-MKT.SLDDRW