REVISION R

DO NOT SCALE FROM THIS PRINT

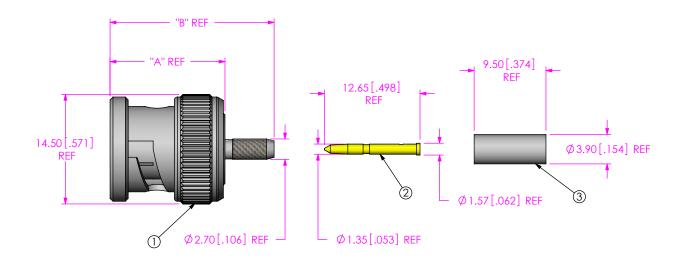
DESIGNED & DIMENSIONED IN MILLIMETERS[INCHES]

TABLE 1				
ITEM	COMPONENT	-GN		
1	SUB ASSEMBLY	SUB-BNC7T-P-C-N-ST-CA3X (SEE TABLE 2)		
2	PIN	BNC7T-P-C-G-ST-CA3-PIN-X (SEE TABLE 2)		
3	FERRULE	SMA-FER-001-N		

BNC7T-P-C-XX-S					
GENDER -P: PLUG					
TYPE -C: CABLE					
PLATING SPECIFICATION -GN: 10µ" GOLD CENTER CONTACT, 100µ" NICKEL OUTER CONTACT (SEE TABLE 1)					

ST-CA3XX-X <u>PACKAGING</u> -BLANK: INDIVIDUALLY BAGGED -B: BULK PACKAGE (QTY=100 MAX) <u>CRIMP OPTION</u>
(LEAVE BLANK FOR SOLDERED CENTER CONTACT) -C: CRIMPABLE CENTER CONTACT (USE BNC7T-P-C-X-ST-CA3-PIN-C) MANUFACTURING OPTION (LEAVE BLANK FOR MACHINED) -D: DIE CAST TERMINATION -CA3: CABLE(RG179)

TABLE 2						
ОРПОМ	SUB ASSEMBLY	PIN	"A"	"B"		
-CA3	SUB-BNC7T-P-C-N-ST-CA3	BNC7T-P-C-G-ST-CA3-PIN	15.20 [0.598]	21.70 [0.854]		
-CA3C		BNC7T-P-C-G-ST-CA3-PIN-C				
-CA3D	SUB-BNC7T-P-C-N-ST-CA3D	BNC7T-P-C-G-ST-CA3-PIN	15.12 [0.595]	21.62 [0.851]		
-CA3DC		BNC7T-P-C-G-ST-CA3-PIN-C				



NOTES:

- 1. NOTE DELETED.
- 2. NOTE DELETED.
- 3. PRODUCT TO BE PACKAGED PER PRECISION RF SECTION OF PACKAGING MANUAL.

4. NOTE DELETED.

F:\DWG\MISC\MKTG\BNC7T-P-C-XX-ST-CA3XX-X-MKT.SLDDRW

UNLESS OTHERWISE SPECIFIED, DIMENSIONS ARE IN MILLIMFTERS [INCHES]. TOLERANCES ARE:

DECIMALS ANGLES .X: ±0.3 [.01] .XX: ±0.13 [.005] .XXX: ±0.051 [.0020]

PROPRIETARY NOTE THIS DOCUMENT CONTAINS CONFIDENTIAL AND PROPRIETARY INFORMATION AND ALL DESIGN. MANUFACTURING, REPRODUCTION, USE, PATENT RIGHTS AND SALES RIGHTS ARE EXPRESSLY RESERVED BY SAMTEC, INC. THIS DOCUMENT SHALL NOT BE DISCLOSED, IN WHOLE OR PART, TO ANY UNAUTHORIZED PERSON OR ENTITY NOR REPRODUCED, TRANSFERRED OR INCORPORATED IN ANY

ORIENTATION -ST: STRAIGHT

OTHER PROJECT IN ANY MANNER WITHOUT THE EXPRESS WRITTEN CONSENT OF SAMTEC, INC. SHEET SCALE: 2:1

MATERIAL: DO NOT SCALE DRAWING

-CA3X OPTION: BRASS, -CA3DX OPTION: ZAMAK 3

CABLE BODY, FERRULE, CONTACT: BRASS GASKET: SILICONE



520 PARK EAST BLVD, NEW ALBANY, IN 47150 PHONE: 812-944-6733 FAX: 812-948-5047 e-Mail: info@SAMTEC.com

TRUE 75 OHM, BNC STRAIGHT PLUG, RG179

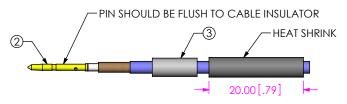
BNC7T-P-C-XX-ST-CA3XX-X

BY: G.HERMAN 06/19/2008 | SHEET 1 OF 3





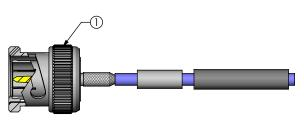
IN-PROCESS 1
STRIP CABLE AND TIN INNER CONDUCTOR



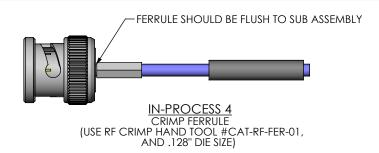
IN-PROCESS 2

ADD HEAT SHRINK TUBING AND FERRULE,

SOLDER SIGNAL PIN (CA3 & CA3D OPTIONS), OR CRIMP
(USE DANIELS WA22CJ TOOL AND K1764 POSITIONER,
CRIMP ON SETTING 7) (CA3C & CA3DC OPTIONS)



IN-PROCESS 3
FLARE SHIELD & ADD SUB ASSEMBLY





* PROPRIETARY NOTE THIS DOCUMENT CONTAINS CONFIDENTIAL AND PROPRIETARY INFORMATION AND ALL DESIGN, MANUFACTURING, REPRODUCTION, USE, PATENT RIGHTS

MANUFACTURING, REPRODUCTION, USE, PATENT RIGHTS
AND SALES RIGHTS ARE EXPRESSY RESERVED BY SAMTEC,
INC. THIS DOCUMENT SHALL NOT BE DISCLOSED, IN WHOLE
OR PART, TO ANY UNAUTHORIZED PERSON OR ENTITY NOR
REPRODUCED, TRANSFERRED OR INCORPORATEO IN ANY
OTHER PROJECT IN ANY MANNER WITHOUT THE EXPRESS
WRITTEN CONSENT OF SAMTEC, INC.

DO NOT SCALE DRAWING

SHEET SCALE: 1.25:1



520 PARK EAST BLVD, NEW ALBANY, IN 47150 PHONE: 812-944-6733 FAX: 812-948-5047 e-Mail: info@SAMTEC.com code: 55322

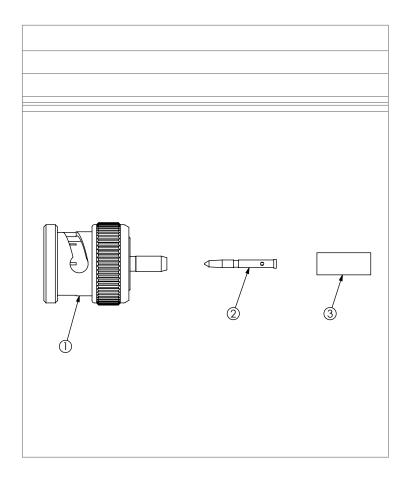
DESCRIPTION

TRUE 75 OHM, BNC STRAIGHT PLUG, RG179

VG. NO.

BNC7T-P-C-XX-ST-CA3XX-X

BY: G.HERMAN 06/19/2008 SHEET 2 OF 3



PACKAGING VIEW BNC7T-P-C-XX-ST-CA3XX SHOWN

PROPRIETARY NOTE

THIS DOCUMENT CONTAINS CONFIDENTIAL AND PROPRIETARY INFORMATION AND ALL DESIGN, MANUFACTURING, REPRODUCTION, USE, PATENT RIGHTS AND SALES RIGHTS ARE EXPRESSLY RESERVED BY SAMTEC, INC. THIS DOCUMENT SHALL NOT BE DISCLOSED, IN WHOLE OR PART, TO ANY UNAUTHORIZED PERSON OR ENTITY NOR REPRODUCED, TRANSFERRED OR INCORPORATED IN ANY OTHER PROJECT IN ANY MANNER WITHOUT THE EXPRESS WRITTEN CONSENT OF SAMTEC, INC.



PHONE: 812-944-6733 FAX: 812-948-5047 e-Mail: info@SAMTEC.com code: 55322

DO NOT SCALE DRAWING

DESCRIPTION:

TRUE 75 OHM, BNC STRAIGHT PLUG, RG179

BNC7T-P-C-XX-ST-CA3XX-X BY: G.HERMAN 06/19/2008 SHEET 3 OF 3

SHEET SCALE: 1:0.666667