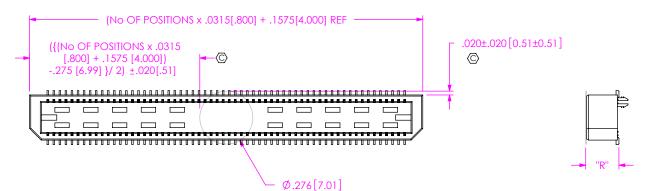


FIG 2 -K: POLYIMIDE FILM PAD



TUBE: PT-1-24-02-104

PLUG: TP-26

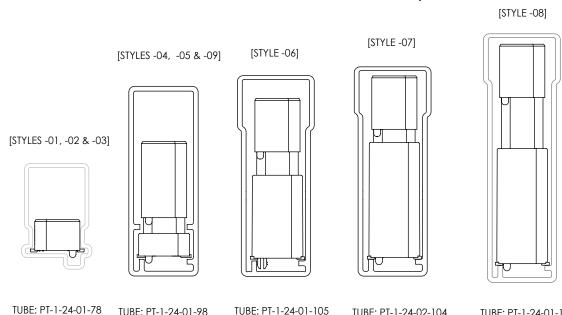
TUBE: PT-1-24-01-104

PLUG: TP-26

TABLE 3				
STYLE	"R"			
-01	.173 [4.39]			
-02	.291 [7.39]			
-03	.409 [10.39]			
-04	.606 [15.39]			
-05	.724 [18.39]			
-06	.842 [21.39]			
-09	.527 [13.40]			

PACKAGING VIEW

[PARTS NEED TO BE LOADED PER PACKAGING VIEWS] [-05 LEADSTYLE PARTS WITH KAPTON TO BE LOADED WITH KAPTON RESTING ON THE TUBE RIBS].



PLUG: TP-26

TUBE: PT-1-24-01-98

PLUG: TP-26

PLUG: TP-07

PACKAGING TABLE				
STYLE	PACKAGING TUBE	PLUG		
-01				
-02	PT-1-24-01-78	TP-07		
-03				
-04	PT-1-24-01-98	TP-26		
-05	1 1-1-24-01-30			
-06	PT-1-24-01-105			
-07	PT-1-24-02-104			
-08	PT-1-24-01-104			
-09	PT-1-24-01-98	TP-26		

F:\DWG\MISC\MKTG\BTE-XXX-XX-X-D-XX-K-XX-MKT.SLDDRW

PROPRIETARY NOTE

THIS DOCUMENT CONTAINS CONFIDENTIAL AND PROPRIETARY INFORMATION AND ALL DESIGN, MANUFACTURING, REPRODUCTION, USE, PATENT RIGHTS AND SALES RIGHTS ARE EXPRESSLY RESERVED BY SAMTEC, INC. THIS DOCUMENT SHALL NOT BE DISCLOSED, IN WHOLE OR PART, TO ANY UNAUTHORIZED PERSON OR ENTITY NOR REPRODUCED. TRANSFERRED OR INCORPORATED IN ANY OTHER PROJECT IN ANY MANNER WITHOUT THE EXPRESS WRITTEN CONSENT OF SAMTEC, INC.

DO NOT SCALE DRAWING

SHEET SCALE: 2:1



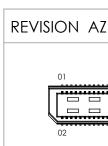
520 PARK EAST BLVD, NEW ALBANY, IN 47150 PHONE: 812-944-6733 FAX: 812-948-5047 e-Mail info@SAMTEC.com code 55322

DESCRIPTION:

.8mm DOUBLE ROW TERMINAL ASSEMBLY

DWG. NO. BTE-XXX-XX-X-D-XX-K-XX

03/22/1999 SHEET 2 OF 3 BY: DEAN P

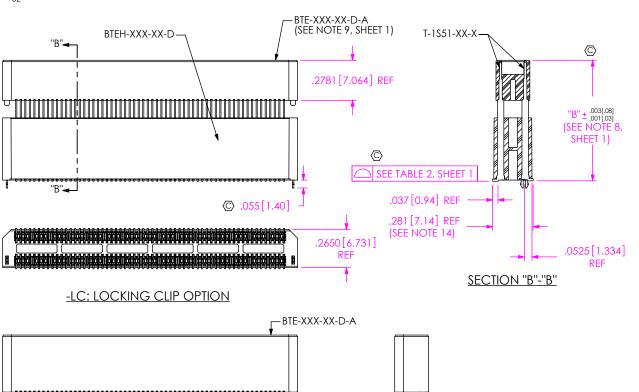


FIG₃

BTE-060-06-X-D-LC SHOWN [DIFFERENT AS SHOWN, OTHERWISE SAME AS FIG 1]

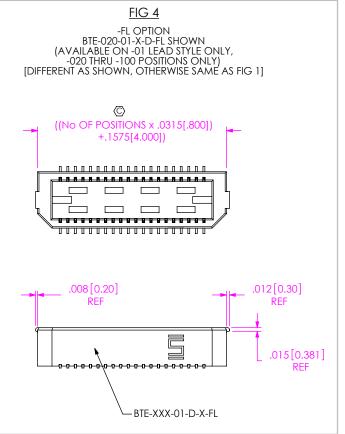


TABLE 4				MATED HEIGHT
"B"	TERMINAL	BOTTOM BODY	TOP BODY	WITH BSE
.6010[15.265]	T-1S41-04-X	BTEH-XXX-01-D-X	BTE-XXX-03-D-A	.634 [16.10] REF
.7190[18.263]	T-1S41-05-X	BTEH-XXX-01-D-X	BTE-XXX-03-D-A	.752 [19.10] REF
.8370[21.260]	T-1S51-06-X	BTEH-XXX-03-D-X	BTE-XXX-02-D-A	.867 [22.02] REF
9542 [24.237]	T-1S61-21-F, T-1S61-21-L, T-1S61-21-H	BTEH-XXX-04-D-X	BTE-XXX-02-D-A	.9842 [25.00] REF
.1511 [29.238]	T-1S61-22-X	BTEH-XXX-04-D-X	BTE-XXX-02-D-A	1.1811 [30.00] REF
5224 [13.269]	T-1S60-09-X	BTEH-XXX-01-D-X	BTE-XXX-02-D-A	.551 [14.00] REF
	6010[15.265] 7190[18.263] 8370[21.260] 9542 [24.237] 1511 [29.238]	"B" TERMINAL 6010[15.265] T-1S41-04-X 7190[18.263] T-1S41-05-X 8370[21.260] T-1S51-06-X 9542 [24.237] T-1S61-21-F, T-1S61-21-L, T-1S61-21-H 1511 [29.238] T-1S61-22-X	"B" TERMINAL BOTTOM BODY 6010[15.265] T-1S41-04-X BTEH-XXX-01-D-X 7190[18.263] T-1S41-05-X BTEH-XXX-01-D-X 8370[21.260] T-1S51-06-X BTEH-XXX-03-D-X 9542 [24.237] T-1S61-21-F, T-1S61-21-L, T-1S61-21-H BTEH-XXX-04-D-X 1511 [29.238] T-1S61-22-X BTEH-XXX-04-D-X	"B" TERMINAL BOTTOM BODY TOP BODY 6010[15.265] T-1S41-04-X BTEH-XXX-01-D-X BTE-XXX-03-D-A 7190[18.263] T-1S41-05-X BTEH-XXX-01-D-X BTE-XXX-03-D-A 8370[21.260] T-1S51-06-X BTEH-XXX-03-D-X BTE-XXX-02-D-A 9542 [24.237] T-1S61-21-F, T-1S61-21-L, T-1S61-21-H BTEH-XXX-04-D-X BTE-XXX-02-D-A 1511 [29.238] T-1S61-22-X BTEH-XXX-04-D-X BTE-XXX-02-D-A



─ BTEH-XXX-XX-D-A

-A: ALIGNMENT PIN OPTION [STYLE -04, -05, -06, -07, -08 & -09]





DO NOT SCALE DRAWING

SHEET SCALE: 1.5:1



520 PARK EAST BLVD, NEW ALBANY, IN 47150 PHONE: 812-944-6733 FAX: 812-948-5047 e-Mail info@SAMTEC.com code 55322

DESCRIPTION:

.8mm DOUBLE ROW TERMINAL ASSEMBLY

DWG. NO.

BTE-XXX-XX-X-D-XX-K-XX 03/22/1999 SHEET 3 OF 3 BY: DEAN P

F:\DWG\MISC\MKTG\BTE-XXX-XX-X-D-XX-K-XX-MKT.SLDDRW

.0525 [1.334] REF