

TUBE: PT-1-24-01-78

PLUG: TP-07

TUBE: PT-1-24-01-98

PLUG: TP-26

FIG 2
-K: POLYIMIDE FILM PAD

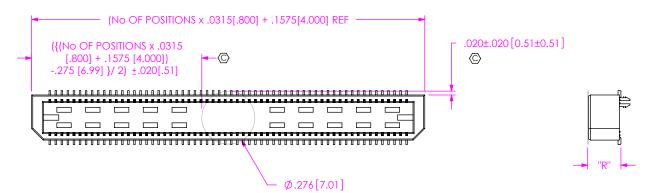
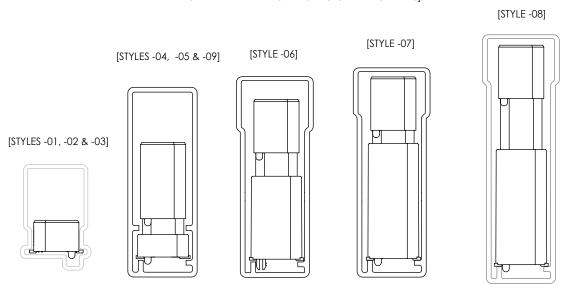


TABLE 3				
STYLE	"R"			
-01	.173 [4.39]			
-02	.291 [7.39]			
-03	.409 [10.39]			
-04	.606 [15.39]			
-05	.724 [18.39]			
-06	.842 [21.39]			
-09	.527 [13.40]			

PACKAGING VIEW

[PARTS NEED TO BE LOADED PER PACKAGING VIEWS]
[-05 LEADSTYLE PARTS WITH KAPTON TO BE
LOADED WITH KAPTON RESTING ON THE TUBE RIBS].



TUBE: PT-1-24-01-105

PLUG: TP-26

TUBE: PT-1-24-02-104

PLUG: TP-26

TUBE: PT-1-24-01-104

PLUG: TP-26

PACKAGING TABLE					
STYLE	PACKAGING TUBE	PLUG			
-01					
-02	PT-1-24-01-78	TP-07			
-03					
-04	PT-1-24-01-98	TP-26			
-05	1 1-1-24-01-30				
-06	PT-1-24-01-105				
-07	PT-1-24-02-104				
-08	PT-1-24-01-104				
-09	PT-1-24-01-98	TP-26			

F:\DWG\MISC\MKTG\BTE-XXX-XX-D-XX-X-MKT.SLDDRW

* PROPRIETARY NOTE THIS DOCUMENT CONTAINS CONFIDENTIAL AND

PROPRETARY INFORMATION AND ALL DESIGN.

MARIUFACTURING, BEPRODUCTION, USE, PATENT RIGHTS

AND SALES RIGHTS ARE EXPRESSLY RESERVED BY SAMICE,

INC. THIS DOCUMENT SHAIL NOT BE DISCLOSED, BY MICE,

OR PART, TO ANY UNALITHORIZED PERSON OR ENTITY NOR

REPRODUCED, TRANSFERRED OR RICORPORATED IN THE

WITHER ONESTED TO SAMITE, LINK

WITHER ONESTED TO SAMIT

DO NOT SCALE DRAWING

SHEET SCALE: 2:1



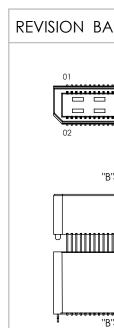
520 PARK EAST BLVD, NEW ALBANY, IN 47150 PHONE: 812-944-6733 FAX: 812-948-5047 e-Mail info@SAMTEC.com code 55322

DESCRIPTION:

.8mm DOUBLE ROW TERMINAL ASSEMBLY

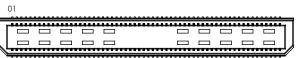
BTE-XXX-XX-X-D-XX-XX

BY: DEAN P 03/22/1999 SHEET 2 OF 3



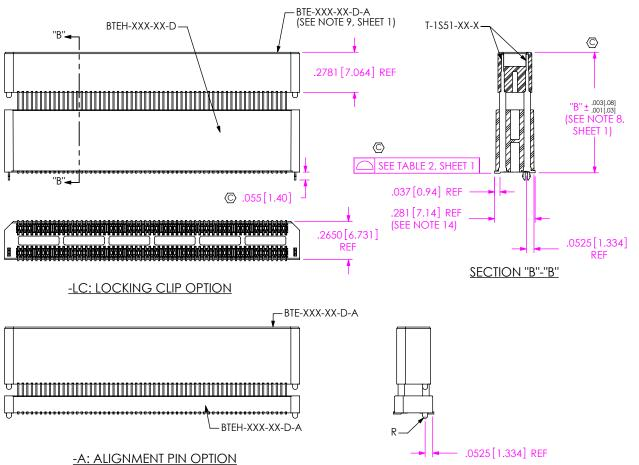


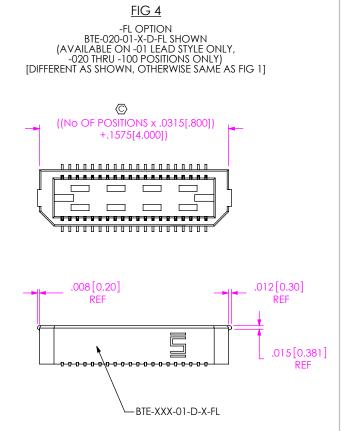
BTE-060-06-X-D-LC SHOWN [DIFFERENT AS SHOWN, OTHERWISE SAME AS FIG 1]



[STYLE -04, -05, -06, -07, -08 & -09]

TABLE 4				MATED HEIGHT	
STYLE	"B"	TERMINAL	BOTTOM BODY	TOP BODY	WITH BSE
-04	.6010[15.265]	T-1S41-04-X	BTEH-XXX-01-D-X	BTE-XXX-03-D-A	.634 [16.10] REF
-05	.7190[18.263]	T-1S41-05-X	BTEH-XXX-01-D-X	BTE-XXX-03-D-A	.752 [19.10] REF
-06	.8370[21.260]	T-1S51-06-X	BTEH-XXX-03-D-X	BTE-XXX-02-D-A	.867 [22.02] REF
-07	.9542 [24.237]	T-1S61-21-F, T-1S61-21-L, T-1S61-21-H	BTEH-XXX-04-D-X	BTE-XXX-02-D-A	.9842 [25.00] REF
-08	1.1511 [29.238]	T-1S61-22-X	BTEH-XXX-04-D-X	BTE-XXX-02-D-A	1.1811 [30.00] REF
-09	.5224 [13.269]	T-1S60-09-X	BTEH-XXX-01-D-X	BTE-XXX-02-D-A	.551 [14.00] REF







PROPRIETARY NOTE

OTHER PROJECT IN ANY MANNER WITHOUT THE E WRITTEN CONSENT OF SAMTEC, INC.

DO NOT SCALE DRAWING

SHEET SCALE: 1.5:1



520 PARK EAST BLVD, NEW ALBANY, IN 47150 PHONE: 812-944-6733 FAX: 812-948-5047 e-Mail info@SAMTEC.com code 55322

DESCRIPTION:

.8mm DOUBLE ROW TERMINAL ASSEMBLY

DWG. NO.

BTE-XXX-XX-X-D-XX-X-XX

BY: DEAN P 03/22/1999 SHEET 3 OF 3

F:\DWG\MISC\MKTG\BTE-XXX-XX-D-XX-X-XX-MKT.SLDDRW