REVISION

NOTES:

Y GP C HUMPHRES 11/3/2009 ECN-119508 OBSOLETE PRINT

Z GP C HUMPHRES 11/17/2009 ECN-120419

REACTIVATE DRAWING. TABLE 1: DELETE PART NUMBER "CB-40-30-1/30-50-G"

 AA
 JB
 D Borgelt

 6/25/2010
 ECN-133845

 B
 GP
 B
 Cooper

 5/1/2012
 ECN-176979
 TABLE 1, CHG BELDEN VENDOR

 NUMBER FOR CB-24-28-7/36-050-C
 FROM '9R28024' TO ''P4483''

AC JW T Meek 5/14/2013 ECN-203987 CHG DRAWING NAME FROM CB-XX-

XX-X/XX-XXX-X TO CB-XX-28-7/36-XXX-X.

 AD
 TW
 J Ochsner

 5/30/2014
 ECN-229011

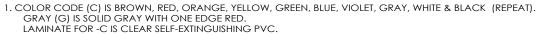
 TABLE 1: CHG CB-24-28-7/36-100-G

 FROM "YP4288" TO "YP 4413"

 AE
 JZ
 B RAY

 6/28/2016
 ECN-278671

 TABLE 1: DEL COLUMN SPECTRA-STRIP.



LAMINATE FOR -G IS GRAY PVC-FLAME RETARDANT VW-1.

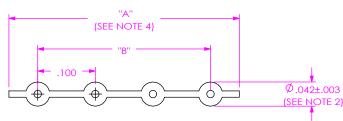
2. VENDOR EXCEPTION-BELDEN TO MEASURE .035±.003 FOR BOTH .050 AND .100 C.L. GRAY CABLE. HITACHI TO MEASURE .035±.003 FOR .050 C.L. CABLE.

3. AS OF REVISION "U", ALL CABLE ORDERED FROM THE MANUFACTURER WILL BE LEAD FREE. 4. WIRE TO BE STRIPPED TO PROPER SPECIFIED NUMBER OF POSITIONS.

DIMENSION "A" DOES NOT APPLY TO STRIPPED CABLE.

5. INSULATION MUST BE CADMIUM FREE PER ROHS STANDARD.

DATA	COLOR CODED	GRAY	
VOLTAGE RATING:	300∨	300∨	
CURRENT RATING:	1 AMP NOM @ 10°C	1 AMP NOM @ 10°C	
TEMP RATING:	80°C STANDARD	105°C STANDARD	
IMPEDANCE:	92 OHMS NOM.	105 OHMS NOM.	
CAPACITANCE:	17 PF/FT(55.8 PF/M) NOM.	15 PF/FT(49.2 PF/M) NOM.	
CROSSTALK:	10' SAMPLE: 5 NS RISE TIME	10' SAMPLE: 5 NS RISE TIME	
	WITH TWO LINES DRIVEN	WITH TWO LINES DRIVEN	
	NE=6.6%, FE=7.3% NOM.	NE=6.2%, FE=7.3% NOM.	
PROPAGATION DELAY:	1.4 NS/FT (4.6 NS/M) NOM.	1.4 NS/FT (4.6 NS/M) NOM.	
INSUL. RESISTANCE:	10 ¹⁰ OHMS/10 FT (3M) MIN.	10 ¹⁰ OHMS/10 FT (3M) MIN.	
UL STYLE NUMBER:	COMPONENT WIRE STYLE 1061		
	CABLE STYLE 2697	CABLE STYLE 2651	





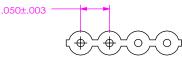
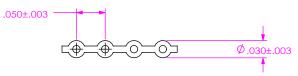


FIG 2 DIFFERENT AS SHOWN, OTHERWISE SAME AS FIG 1



<u>FIG 3</u> DIFFERENT AS SHOWN, OTHERWISE SAME AS FIG 1

CB-XX-28-7/3	36-XXX-X_
No. CONDUCTORS -02 THRU -72 SEE TABLE 1 FOR VENDOR PART NUMBERS (SEE NOTE 4)	INSULATION TYPE C: COLOR CODED G: GRAY (SEE NOTE 1)
TOTAL AWG	WIRE CENTERLINE XXX/1000 INCHES
STRANDS/AWG OF	

INDIVIDUAL STRANDS

				AE		
TABLE 1						
PART NUMBER	"A"	"B"	FIG.	VENDOR NUMBER		
				BELDEN	HITACHI	
CB-05-28-7/36-100-G	.505	.400±.010	1	SSD1028-100		
CB-16-28-7/36-100-C	1.605	1.50±.010	1			
CB-24-28-7/36-100-G	2.405	2.30±.010	1	YP 4413		
CB-26-28-7/36-100-C	2.605	2.50±.010	1	YP4287		
CB-36-28-7/36-100-C	3.605	3.50±.030	1	YP4286		
CB-36-28-7/36-100-G	3.605	3.50±.030	1	YP3880		
CB-12-28-7/36-050-C	.600	.55±.010	2	YP3775		
CB-72-28-7/36-050-G	3.605	3.55±.020	2	9L28072	23100-072	
CB-14-28-7/36-050-C	.700	.65±.010	2	9R28014		
CB-16-28-7/36-050-C	.800	.75±.015	2	9R28016		
CB-24-28-7/36-050-C	1.200	1.15±.015	2	YP4483		
CB-40-28-7/36-050-C	2.000	1.95±.020	2	9R28040		
CB-50-28-7/36-050-C	2.500	2.45±.011	2	9R28050		
CB-50-28-7/36-050-G	2.500	2.45±.011	2	9L28050		
CB-64-28-7/36-050-G	3.200	3.15±.015	2	9L28064		
CB-60-28-7/36-050-C	3.000	2.95±.015	2	9R28060		

UNLESS OTHERWISE SPECIFIED, DIMENSIONS ARE IN INCHES. TOLERANCES ARE: DECIMALS .XX: ±.01 .XXX: ±.005 .XXXX: ±.020	THIS DOCUMENT PROPRIETARY INF MANUFACTURING AND SALES RIGHT INC. THIS DOCUM OR PART, TO ANY REPRODUCED, TR OTHER PROJECT II	CORTEILARY NOIL CONTAINS CONFIDENTIAL AND ORMATION AND ALL DESIGN, B. REPRODUCTION, USE, PATENT RIGHTS SARE EXPRESSIVE RESERVED BY SAMTEC, ENT SHALL NOT BE DISCLOSED, NI WHOLE UNIAUTHORIZED PERSON OR ENTITY NOR ANSFERRED OR INCORPORATED IN ANY ANY MANNER WITHOUT THE EXPRESS IN OF SAMTEC, INC.		PHONE: 812		NY, IN 47150 12-948-5047 code 55322	
do not scale	DRAWING	SHEET SCALE: 6:1	DESCR	RIPTION: INSULA	ATION DISPLAC	EMENT CABLE	Ξ
			DWG. NO. CB-XX-28-7/36-XXX-X				
F:\dwg\sw\exisprod\compnt\cable\CE	-XX-28-7-36-X	XX-X.slddrw	BY:	PURVIS	01/08/1987	SHEET 1 OF 1	