

(DIFFERENT AS SHOWN, OTHERWISE SAME AS SECTION "A"-"A") SECTION "B"-"B"
SCALE 5:1

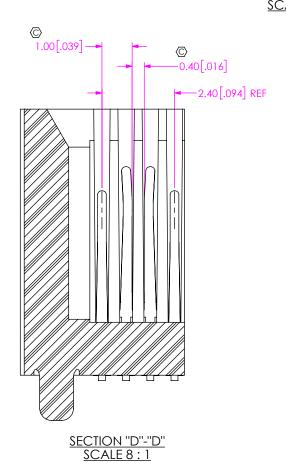
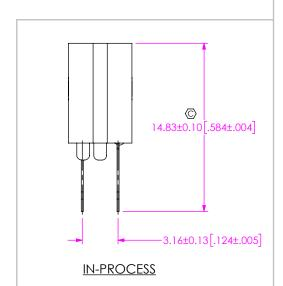


TABLE 3				
No OF PAIRS	COPLANARITY			
-08 THRU -32	0.10[.004]			
-56	0.15[.006]			



PROPRIETARY NOTE

THIS DOCUMENT CONTAINS CONFIDENTIAL AND
PROPRIETARY INFORMATION AND ALL DESION,
MANUFACTURING, REPRODUCTION, USE, PATENT RIGHTS
AND SALES RIGHTS ARE EXPRESSLY RESERVED BY SAMPEC,
INC. THIS DOCUMENT SHALL NOT BE DISCLOSED, IN WHOLE
OR PART, TO ARY UNAUTHORIZED PESSON OR ENTITY NOR
REPRODUCED, TRANSFERRE DO IN INCORPORATE IN ANY
OTHER PROJECT IN ANY MANNER WITHOUT THE EXPRESS
WRITTEN CORSENT OF SAMPEC.

IPTION:

BY: JESSIE W

DESCRIPTIO

0.8MM DIFF PAIR EDGE CARD ASSEMBLY

DWG. NO. HSEC8-1XX-XX-X-DP-A-XX-K-XX

8/23/2016 SHEET 2 OF 3

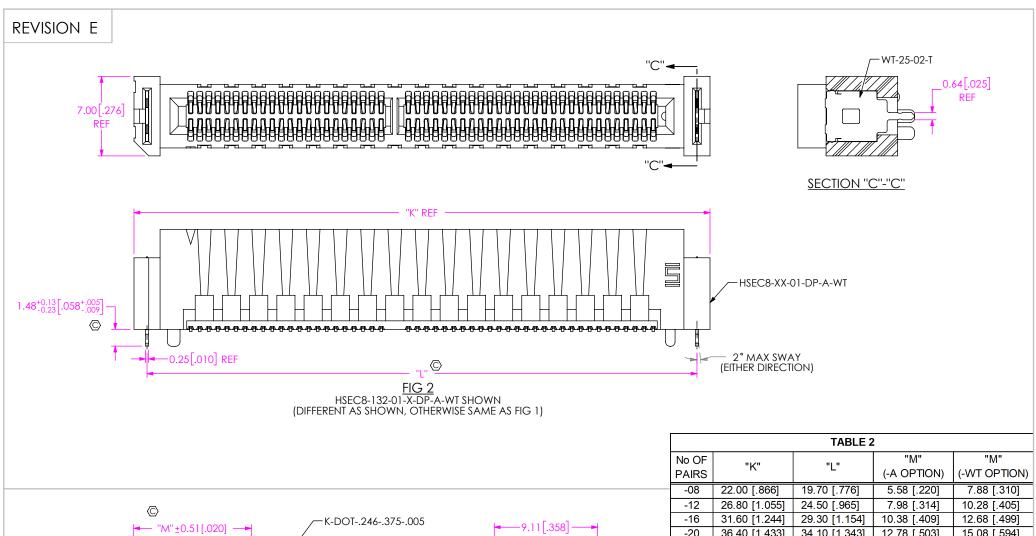
520 PARK EAST BLVD, NEW ALBANY, IN 47150

PHONE: 812-944-6733 FAX: 812-948-5047 e-Mail info@SAMTEC.com code 55322

DO NOT SCALE DRAWING

SHEET SCALE: 3:1

F:\DWG\MISC\MKTG\HSEC8-1XX-XX-DP-A-XX-K-XX-MKT.SLDDRW



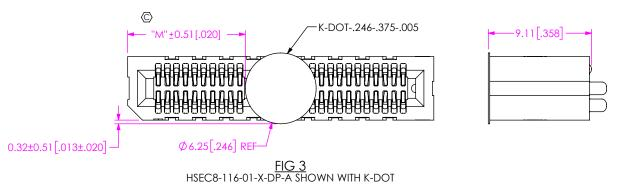


TABLE 2				
No OF	"K"	" "	"M"	"M"
PAIRS	K	L	(-A OPTION)	(-WT OPTION)
-08	22.00 [.866]	19.70 [.776]	5.58 [.220]	7.88 [.310]
-12	26.80 [1.055]	24.50 [.965]	7.98 [.314]	10.28 [.405]
-16	31.60 [1.244]	29.30 [1.154]	10.38 [.409]	12.68 [.499]
-20	36.40 [1.433]	34.10 [1.343]	12.78 [.503]	15.08 [.594]
-32	50.80 [2.000]	48.50 [1.909]	19.98 [.787]	22.28 [.877]
-56	79.60 [3.134]	77.30 [3.043]	34.38 [1.354]	36.68 [1.444]



520 PARK EAST BLVD, NEW ALBANY, IN 47150 PHONE: 812-944-6733 FAX: 812-948-5047 e-Mail info@SAMTEC.com code 55322

DO NOT SCALE DRAWING

SHEET SCALE: 3:1

DESCRIPTION:

0.8MM DIFF PAIR EDGE CARD ASSEMBLY

HSEC8-1XX-XX-X-DP-A-XX-K-XX

8/23/2016 BY: JESSIE W SHEET 3 OF 3

F:\DWG\MISC\MKTG\HSEC8-1XX-XX-X-DP-A-XX-K-XX-MKT.SLDDRW

(DIFFERENT AS SHOWN, OTHERWISE SAME AS FIG 1)