

TABLE 8

No. OF POS.
PER ROW

-05
0.250 [6.35]
-08
0.400 [10.16]
-20
1.000 [25.40]
-30
1.500 [38.10]
-40
2.000 [50.80]
-50
2.500 [63.50]
*-60
3.000 [76.20]
*-70
3.500 [88.90]
(* = NOT TOOLED)

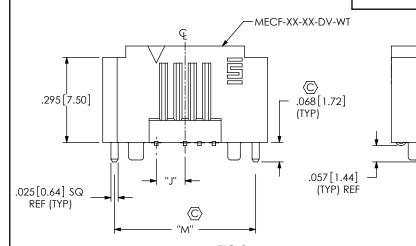




TABLE 5									
No. OF POS. PER ROW	"L"	"M"							
-05	0.572 [14.53]	0.490 [12.45]							
-08	0.722 [18.34]	0.640 [16.26]							
-20	1.322 [33.58]	1.240 [31.50]							
-30	1.822 [46.28]	1.740 [44.20]							
-40	2.322 [58.98]	2.240 [56.90]							
-50	2.822 [71.68]	2.740 [69.60]							
*-60	3.322 [84.38]	3.240 [82.30]							
*-70	3.822 [97.08]	3.740 [95.00]							

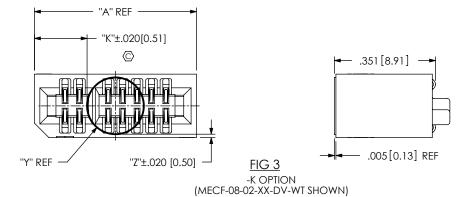


TABLE 6										
BOARD	No OF POSITIONS PER ROW						KAPTON CALL-OUT			
THICKNESS			-05	-08	-20	-30	-40	-50		
-01	.197 [5.00]	.012 [.30]	.108 [2.74]	.183 [4.65]	.483 [12.27]	.733 [18.62]	.983 [24.97]	1.233 [31.32]	K-DOT197344005	
-02	.236 [5.70]	.006 [.15]	.088 [2.24]	.163 [4.14]	.463 [11.76]	.713 [18.11]	.963 [24.46]	1.213 [30.81]	K-DOT236343005	
-01 WITH -WT	.197 [5.00]	.012 [.30]	.188 [4.78]	.263 [6.68]	.563 [14.30]	.813 [20.65]	1.063 [27.00]	1.313 [33.35]	K-DOT197344005	
-02 WITH -WT	.236 [5.72]	.006 [.15]	.168 [4.42]	.243 [6.32]	.543 [13.94]	.793 [20.29]	1.043 [26.64]	1.293 [32.99]	K-DOT236343005	

THIS DOCUMENT CONTAINS CONFIDENTIAL AND
PROPRIETARY MORPAMION AND ALL DESIGN,
MANUFACTURING, REPRODUCTION, USE, PATENT RIGHTS
AND SALES RIGHTS ARE EXPRESSLY RESERVED BY SAMPTEC,
INC. THIS DOCUMENT SHALL NOT BE DISCLOSED, IN WHOLE
OR PART, TO ANY UNAUTHORIZED PERSON OR ENTITY NOR
REPRODUCED, TRANSFERRED OR INCORPORATED IN ANY
OTHER PROJECT IN ANY MANNER WITHOUT THE EXPRESS
WRITTEN CONSENT OF SAMPTEC.

520 PARK EAST BLVD, NEW ALBANY, IN 47150 PHONE: 812-944-6733 FAX: 812-948-5047 e-Mail: info@SAMTEC.com code: 55322

DO NOT SCALE DRAWING

SHEET SCALE: 1:0.444444

DESCRIPTION

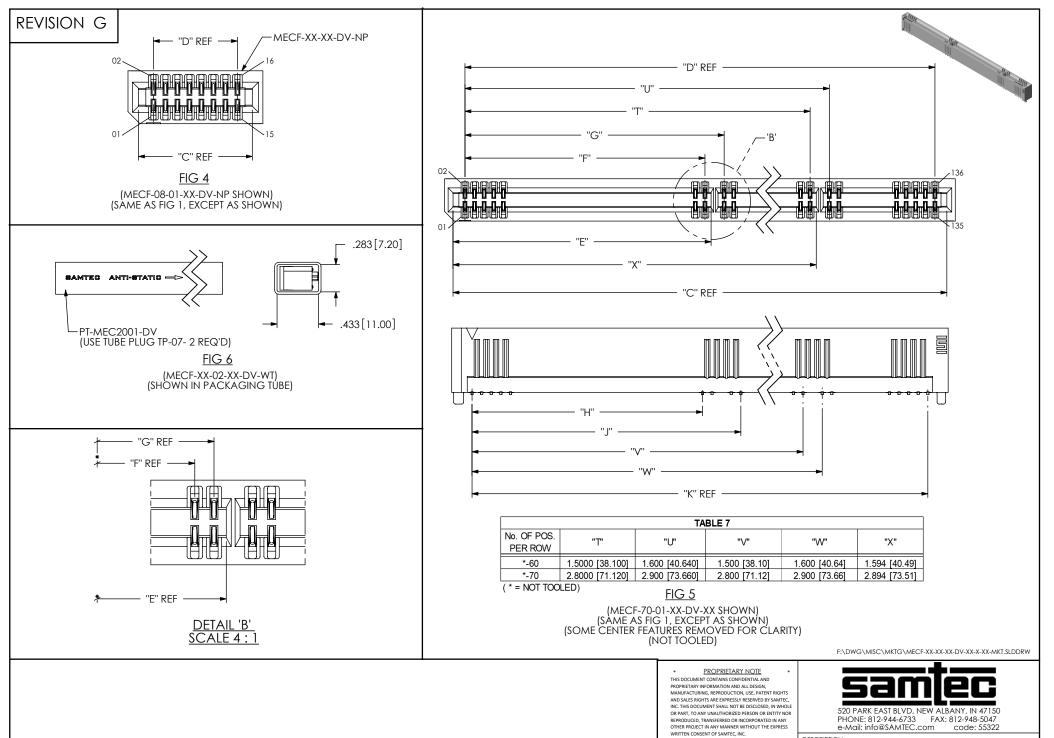
MECF .050" EDGE CARD ASSEMBLY

MECF-XX-XX-XX-DV-XX-X-XX

BY: KNOWLDEN 3/12/10 SHEET 2 OF 3

(* = NOT TOOLED)

F:\DWG\MISC\MKTG\MECF-XX-XX-XX-DV-XX-X-XX-MKT.SLDDRW



MECF .050" EDGE CARD ASSEMBLY

DWG. NO.

MECF-XX-XX-XX-DV-XX-XX

BY: KNOWLDEN 3/12/10 SHEET 3 OF 3

DO NOT SCALE DRAWING

SHEET SCALE: 1:0.4