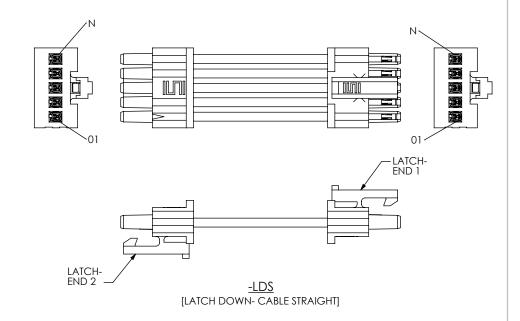
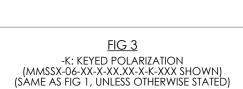


[LATCH UP- CABLE STRAIGHT]

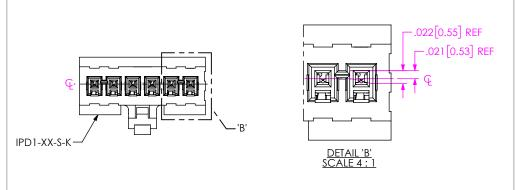
011

-LATCH-END 1



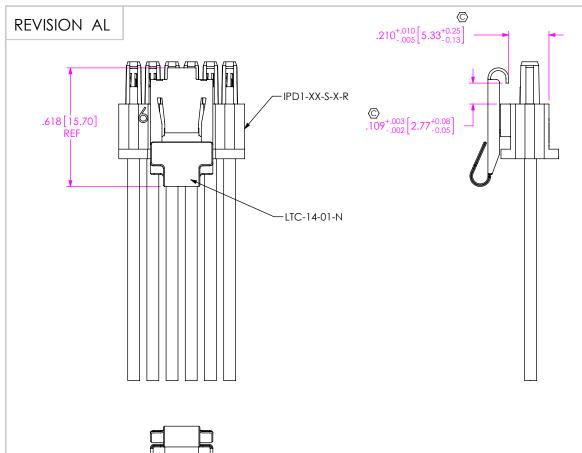


LATCH-END 2





F:\DWG\MISC\MKTG\MMSSX-XX-XXX-X-XX.XX-X-X-XXX-MKT.SLDDRW



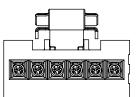
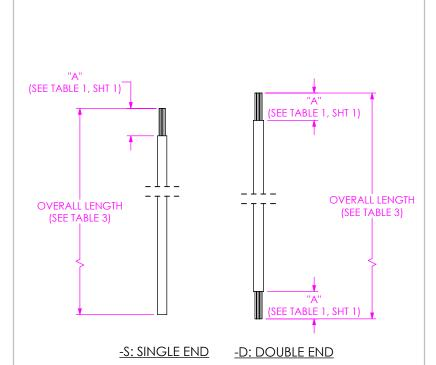


FIG 4 (MMSSX-06-XX-X-XX.XX-S-M SHOWN) (SAME AS FIG 1, UNLESS OTHERWISE STATED)



CABLE CUT IN-PROCESS

TABLE 3	
(OVERALL LENGTH SUBTRACTORS)	
(SEE NOTE 14)	
	LENGTH
-S: SINGLE END	.250 [6.35]
-D: DOUBLE END	.500 [12.70]

