
## REVISION E

# RECOMMENDED PCB LAYOUT FOR PCMT-1XX-XX-X-D-RA-XX-SL-XX



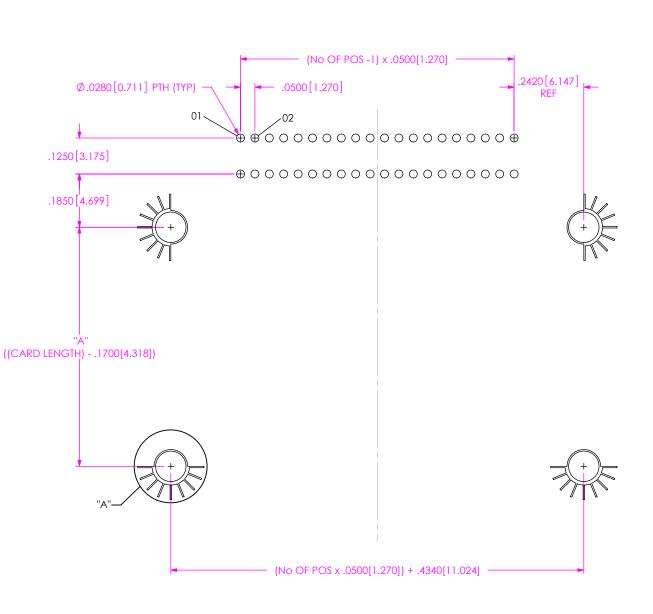
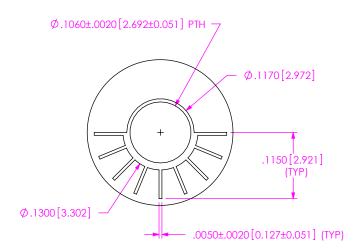


TABLE 1		
OPTION	"A"	CARD LENGTH
-01	.8300	1.0000
-02	1.8300	2.0000
-03	2.8300	3.0000



DETAIL "A" SCALE 6:1

ALL DIMENSIONS ARE SYMMETRIC ABOUT THE CENTERLINE.

#### PROPRIETARY NOTE

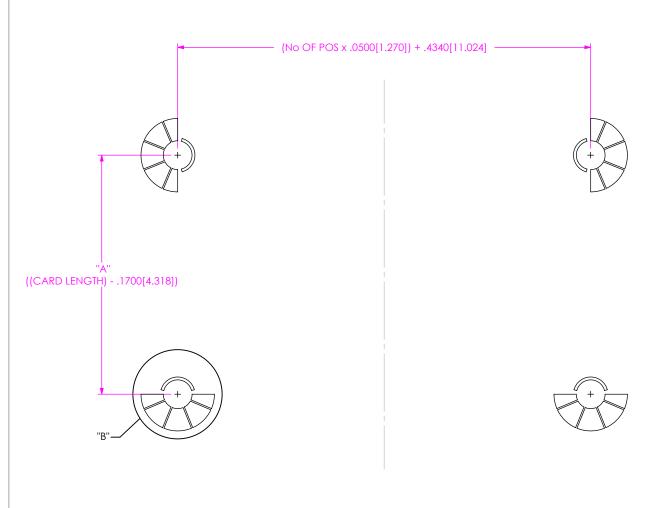
THIS DOCUMENT CONTAINS INFORMATION CONFIDENTIAL AND PROPRIETARY TO SAMITEE, INC. AND SHALL NOT BE REPRODUCED OR TRANSFERRED TO OTHER DOCUMENTS OR DISCLOSED TO OTHERS OR USED FOR ANY PURPOSE OTHER THAN THAT WHICH IT WAS OBTAINED WITHOUT THE EXPRESSED WRITTEN CONSENT OF SAMTEE, INC.

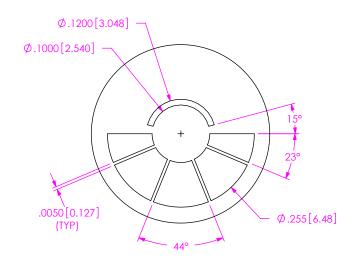


## RECOMMENDED STENCIL LAYOUT FOR PCMT-1XX-XX-X-D-RA-XX-SL-XX

NOTE:
STENCIL PURPOSEFULLY OVERSIZED COMPARED TO PCB LAYOUT IN ORDER TO PROVIDE AMPLE SOLDER PASTE REQUIRED FOR PROPER SOLDER VOLUME IN PTH

NOTE: STENCIL TO BE .0060[.152] THICK.





DETAIL "B" SCALE 6: 1

ALL DIMENSIONS ARE SYMMETRIC ABOUT THE CENTERLINE.

### PROPRIETARY NOTE

THIS DOCUMENT CONTAINS INFORMATION CONFIDENTIAL AND PROPRIETARY TO SAMTEC, INC. AND SHALL NOT BE REPRODUCED OR TRANSFERRED TO OTHER DOCUMENTS OR DISCLOSED TO OTHERS OR USED FOR ANY PURPOSE OTHER THAN THAT WHICH IT WAS OBTAINED WITHOUT THE EXPRESSED WRITTEN
CONSENT OF SAMTEC, INC.

