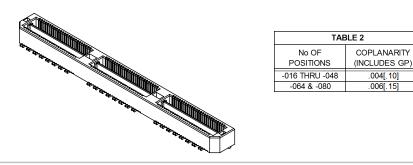
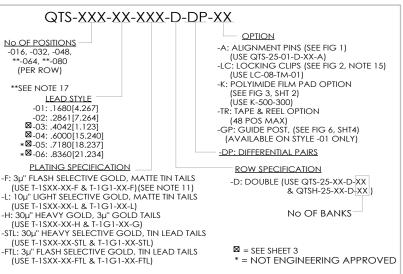
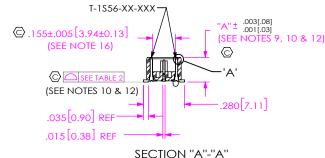


	MATED HEIGHT					
STYLE	"A"	"B"	BODY	GROUND PLANE	TERMINAL	WITH QSS-01-DP
-01	.1680	.1600	QTS-25-01-D-XX	T-1G1-01-XXX	T-1S56-01-XXX	.197[5.00] REF
-02	2861	2781	OTS-25-02-D-XX	T-1G1-02-XXX	T-1S56-22-XXX	315[8 00] REF







- NOTES:

 1. © REPRESENTS A CRITICAL DIMENSION.
- 2. NOTE DELETED.
- 3. NOTE DELETED.
- 4. MINIMUM TERMINAL RETENTION: 5 OZ.
- 5. MINIMUM GROUND PLANE RETENTION: 1 LB.
- 6. NOTE WAS DELETED.
- 7. PARTS TO BE MOLDED TO POSITION.
- 8. NOTE DELETED.
- 9. MAXIMUM VARIANCE OF .002[.05].
- 10. DIMENSION APPLIES TO TERMINALS AND GROUND PLANES INDEPENDENT OF THE GROUND PLANE OR TERMINAL RESPECTIVELY.
- 11. -L PLATING CAN BE SUBSTITUTED FOR -F PLATING.
- 12. GROUND PLANE PRESS HEIGHT MUST BE .003[.08] LESS THAN THE MAX HEIGHT OR .001 [.03] GREATER THAN THE MINIMUM HEIGHT OF THE TERMINALS.
- 13. LEAD STYLES -03 THRU -06: TOP BODY (QTS) CANNOT HAVE -A OPTION.
- 14. NOTE DELETED.

F:\DWG\MISC\MKTG\QTS-XXX-XX-XXX-D-DP-XX-MKT.SLDDRW

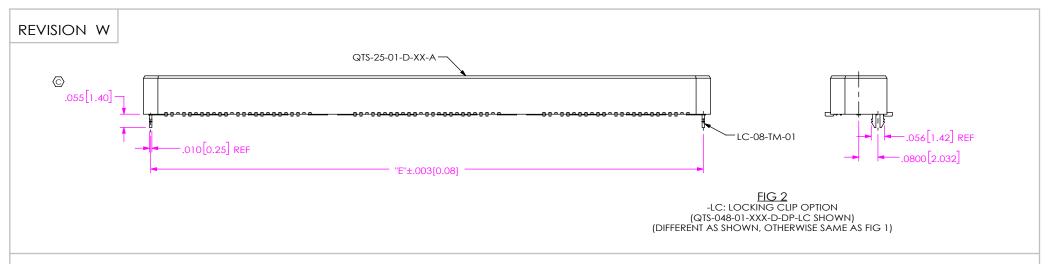
- 15. DUE TO THE HIGH AMOUNT OF INSERTION FORCE NEEDED, THE -LC OPTION IS NOT COMPATIBLE WITH AUTO PLACEMENT, SAMTEC RECOMMENDS MANUAL PLACEMENT FOR ALL ASSEMBLIES WITH THE -LC OPTION.'
- 16. MINIMUM ROW TO ROW IS .152, PIN CAN EXTEND PAST WALL .003 MAX.

BY: KEVIN B

09/14/2010 | SHEET 1 OF 4

17. AVAILABLE FOR EXISTING CUSTOMERS ONLY.





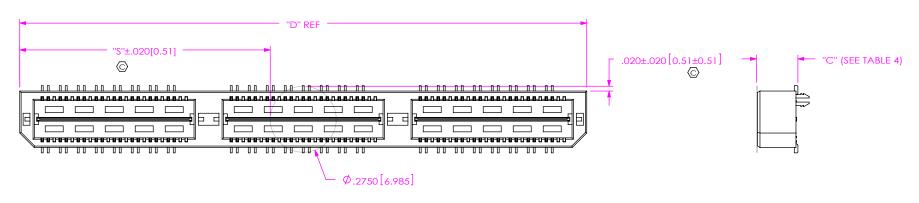


FIG 3 -K: POLYIMIDE FILM PAD (USE K-DOT-500-300)

TABLE 7					
No OF POS	"S"				
-016	.256 [6.50]				
-032	.650 [16.51]				
-048	1.043 [26.49]				
-064	1.437 [36.50]				
-080	1.831 [46.51]				

T	TABLE 4				
STYLE	"C"				
-01	.173[4.39]				
-02	.291[7.39]				
-03	.409[10.39]				
-04	.605[15.37]				
-05	.723[18.36]				
-06	.841[21.36]				

* PROPRIETARY NOTE THIS DOCUMENT CONTAINS CONFIDENTIAL AND

PROPRIETARY INFORMATION AND ALL DESIGN,
MANUFACTURING, REPRODUCTION, USE, PATENT RIGHTS
AND SALES RIGHTS ARE EXPRESSLY RESERVED BY SAMTEC,
INC. THIS DOCUMENT SHALL NOT BE DISCLOSED, IN WITHOUT
OR PART, TO ANY UNAUTHORIZED PERSON OR ENTITY
OR REPRODUCED, TRANSFERRED OR INCORPORATED IN ANY
OTHER ROJECT IN ANY MANNER WITHOUT THE EXPRESS
WRITTEN CONSENT OF SAMTEC, INC.

DO NOT SCALE DRAWING

SHEET SCALE: 2.5:1



520 PARK EAST BLVD, NEW ALBANY, IN 47150 PHONE: 812-944-6733 FAX: 812-948-5047 e-Mail: info@SAMTEC.com code: 55322

DESCRIPTION:

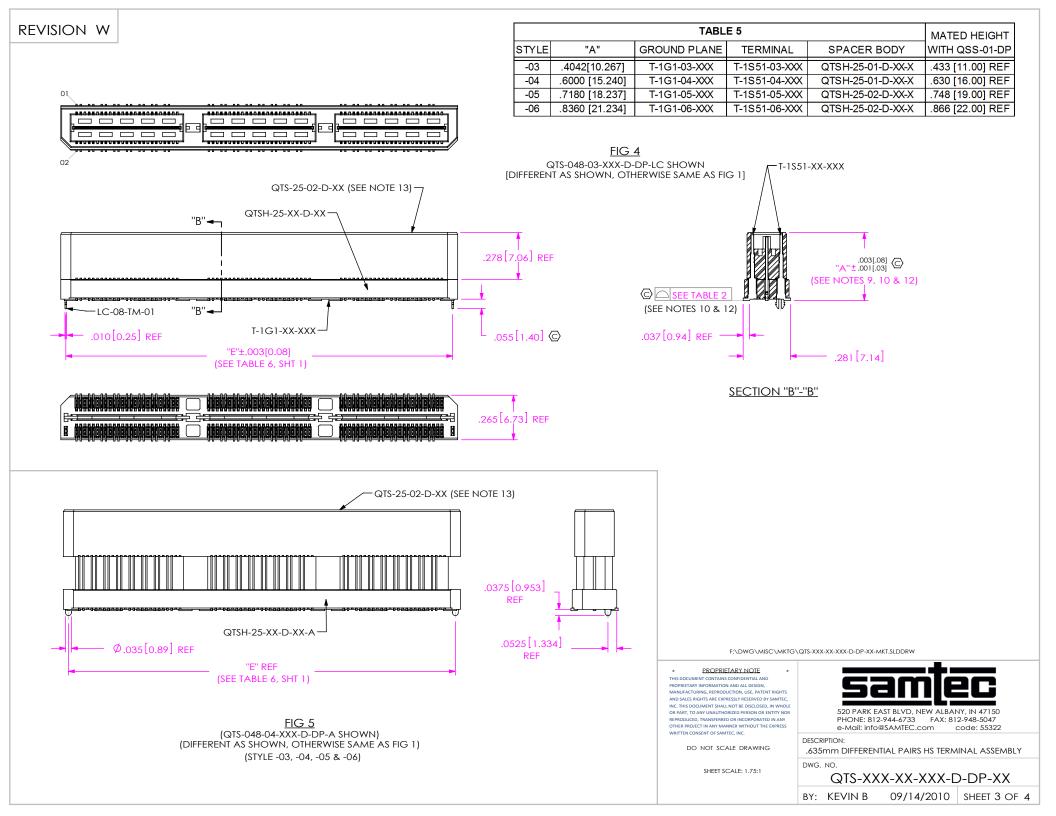
.635mm DIFFERENTIAL PAIRS HS TERMINAL ASSEMBLY

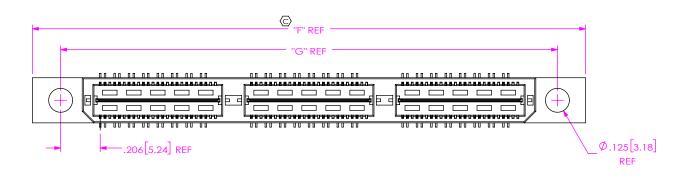
DWG. NO.

QTS-XXX-XX-XXX-D-DP-XX

BY: KEVIN B 09/14/2010 SHEET 2 OF 4

F:\DWG\MISC\MKTG\QTS-XXX-XXX-D-DP-XX-MKT.SLDDRW







<u>FIG 6</u> -GP: GUIDE POST SHOWN (QTS-048-01-XXX-D-DP-GP SHOWN) (DIFFERENT AS SHOWN, OTHERWISE SAME AS FIG 1) (AVAILABLE ON STYLE -01 ONLY)

TABLE 8						
POS	"F"	"G"				
-016	1.305 [33.15]	1.013 [25.72]				
-032	2.093 [53.15]	1.800 [45.72]				
-048	2.880 [73.15]	2.588 [65.72]				
-064	3.668 [93.15]	3.375 [85.73]				
-080	4.455 [113.16]	4.163 [105.73]				

F:\DWG\MISC\MKTG\QTS-XXX-XXX-D-DP-XX-MKT.SLDDRW

PROPRIETARY NOTE THIS DOCUMENT CONTAINS CONFIDENTIAL AND PROPRIETARY INFORMATION AND ALL DESIGN, MANUFACTURING, REPRODUCTION, USE, PATENT RIGHTS AND SALES RIGHTS ARE EXPRESSLY RESERVED BY SAMTEC. INC. THIS DOCUMENT SHALL NOT BE DISCLOSED, IN WHOLE OR PART, TO ANY UNAUTHORIZED PERSON OR ENTITY NOR REPRODUCED, TRANSFERRED OR INCORPORATED IN ANY OTHER PROJECT IN ANY MANNER WITHOUT THE EXPRESS

DO NOT SCALE DRAWING

WRITTEN CONSENT OF SAMTEC, INC.

SHEET SCALE: 2:1



520 PARK EAST BLVD, NEW ALBANY, IN 47150 PHONE: 812-944-6733 FAX: 812-948-5047 e-Mail: info@SAMTEC.com code: 55322

.635mm DIFFERENTIAL PAIRS HS TERMINAL ASSEMBLY

DWG. NO.

QTS-XXX-XX-XXX-D-DP-XX

09/14/2010 SHEET 4 OF 4 BY: KEVIN B