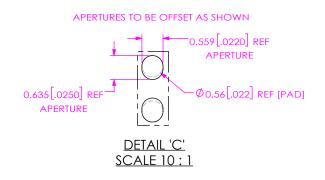


RECOMMENDED STENCIL LAYOUT FOR SEAM8-XX-SXX.X-XXX-1-XX-X-XX & SEAM8-XX-SXX.X-XXX-XX-3-XX-X-XX





FIG 2 SEAM8-XX-SXX.X-XXX-XX-1-XX-X-XX & SEAM8-XX-SXX.X-XXX-XX-3-XX-X-XX STENCIL SHOWN ALL DIMENSIONS ARE SYMMETRIC ABOUT THE CENTERLINE.



THIS DOCUMENT CONTAINS CONFIDENTIAL AND PROPRIETARY INFORMATION AND ALL DESIGN

NUFACTURING, REPRODUCTION, USE, PATENT RIGHT

AND SALES RIGHTS ARE EXPRESSLY RESERVED BY SAMTEC, INC. THIS DOCUMENT SHALL NOT BE DISCLOSED, IN WHOLE

OR PART. TO ANY LINALITHORIZED PERSON OR ENTITY NOR

REPRODUCED, TRANSFERRED OR INCORPORATED IN ANY

OTHER PROJECT IN ANY MANNER WITHOUT THE EXPRESS WRITTEN CONSENT OF SAMTEC, INC.



 TABLE 3 (TYPE 1 & 3 SOLDER)

 No. OF ROWS
 "Q"

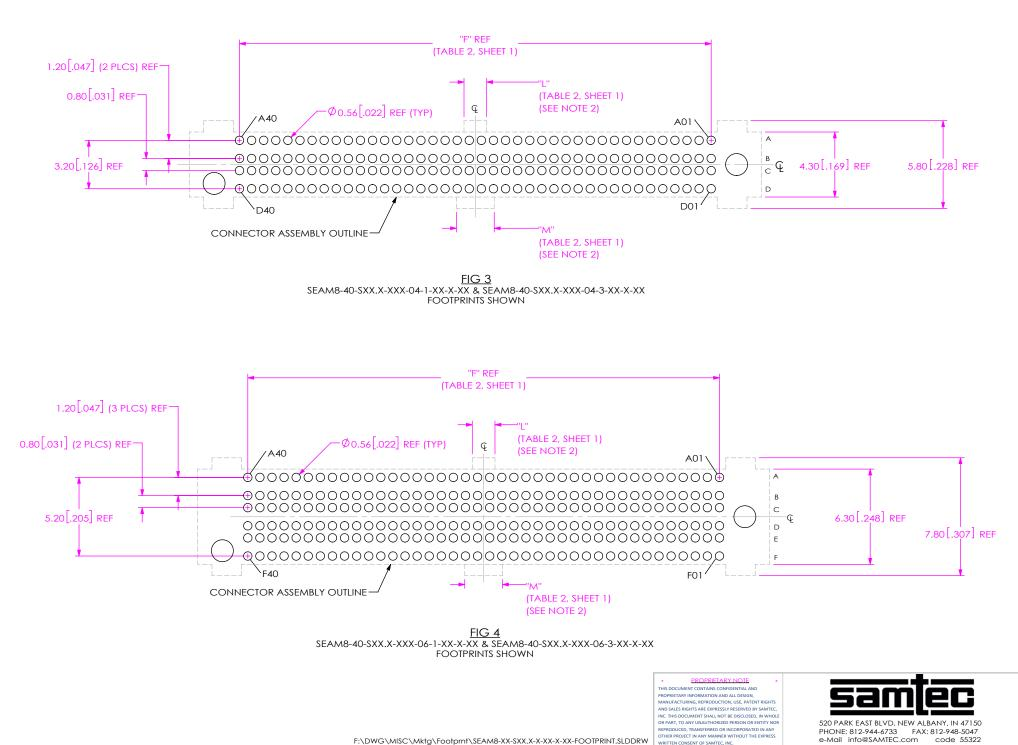
 -04
 3.124 [0.1230]

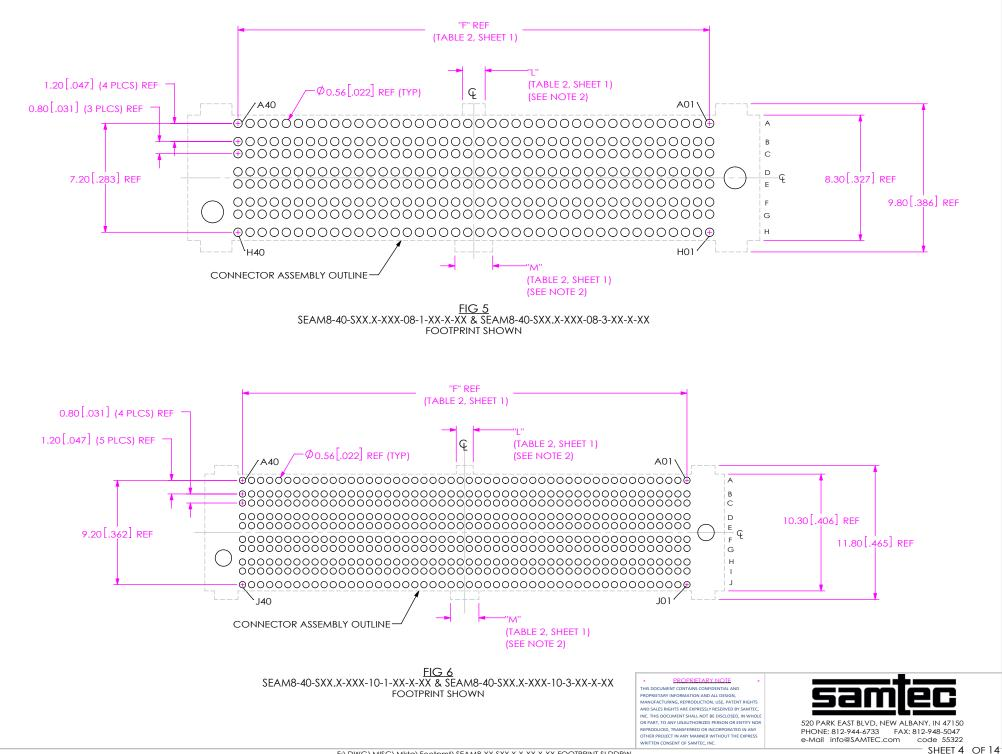
 -06
 5.124 [0.2017]

 -08 (SEE NOTE 3)
 7.124 [0.2805]

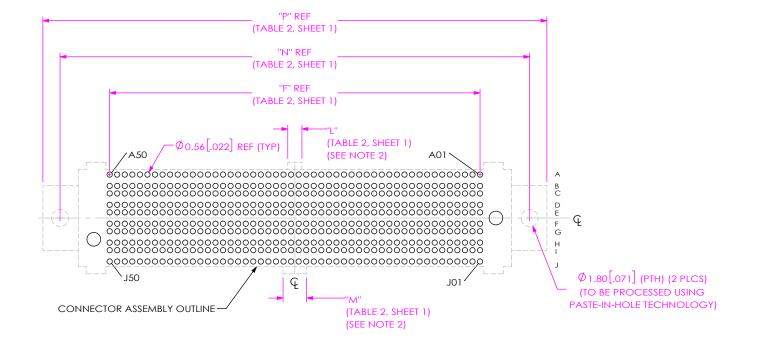
 -10 (SEE NOTE 3)
 9.124 [0.3592]

RECOMMENDED PCB LAYOUT FOR SEAM8-XX-SXX.X-XXX-XX-1-XX-X-XX & SEAM8-XX-SXX.X-XXX-XX-3-XX-X-XX





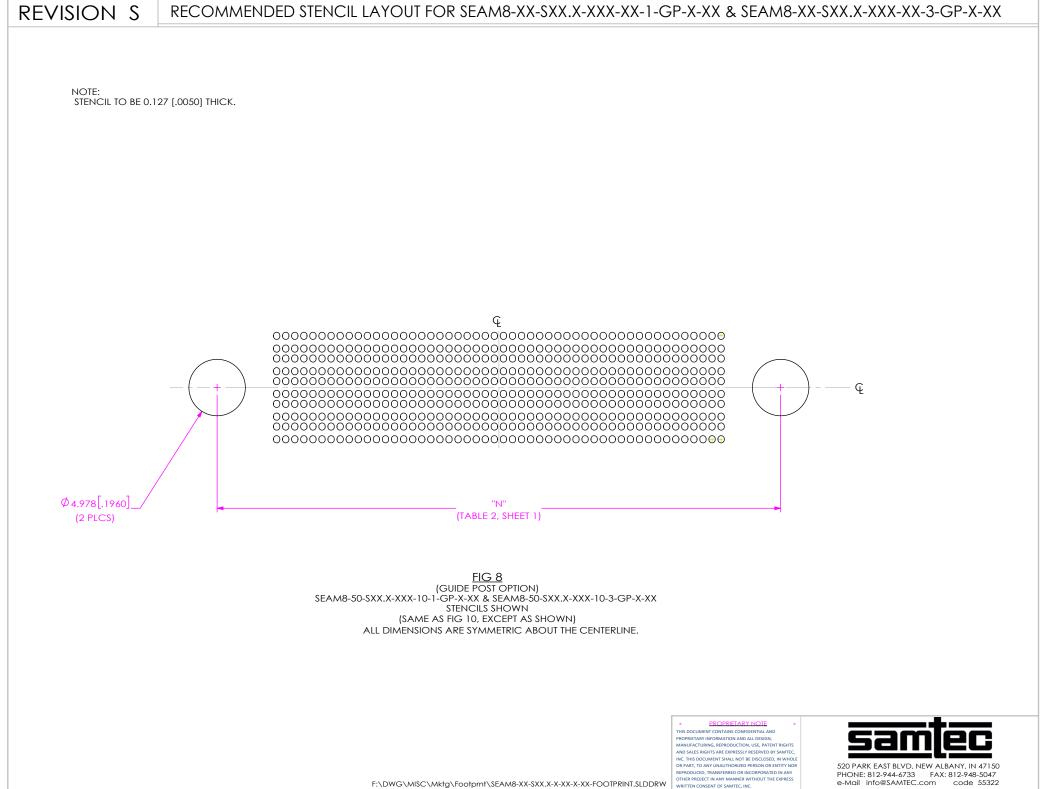
RECOMMENDED PCB LAYOUT FOR SEAM8-XX-SXX.X-XXX-XX-1-GP-X-XX & SEAM8-XX-SXX.X-XXX-XX-3-GP-X-XX





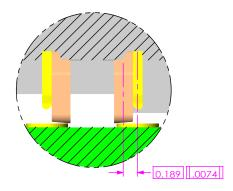






-'D'

BEFORE SOLDER VIEW SEAM8-XX-SXX.X-XXX-XX-1-XX-X-XX & SEAM8-XX-SXX.X-XXX-XX-3-XX-X-XX ASSY SHOWN




<u>DETAIL 'D'</u> <u>SCALE 20 : 1</u>





F:\DWG\MISC\Mktg\Footprnt\SEAM8-XX-SXX.X-X-XX-XX-FOOTPRINT.SLDDRW

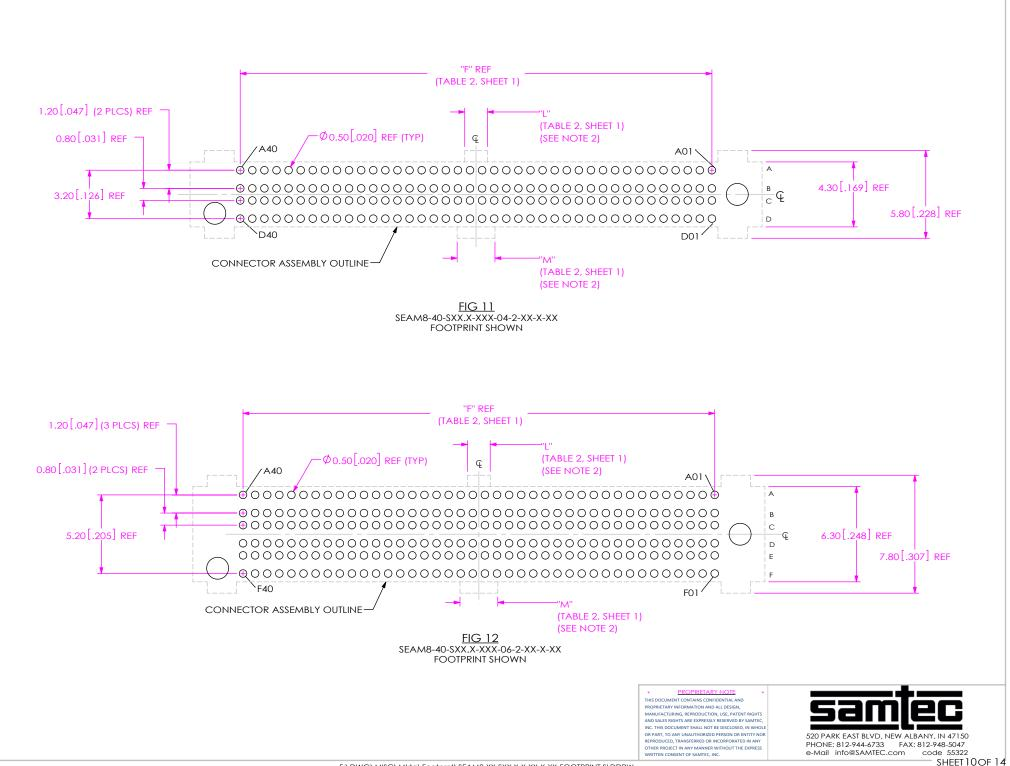


REVISION S RECOMMENDED STENCIL LAYOUT FOR SEAM8-XX-SXX.X-XXX-XX-2-XX-X-XX

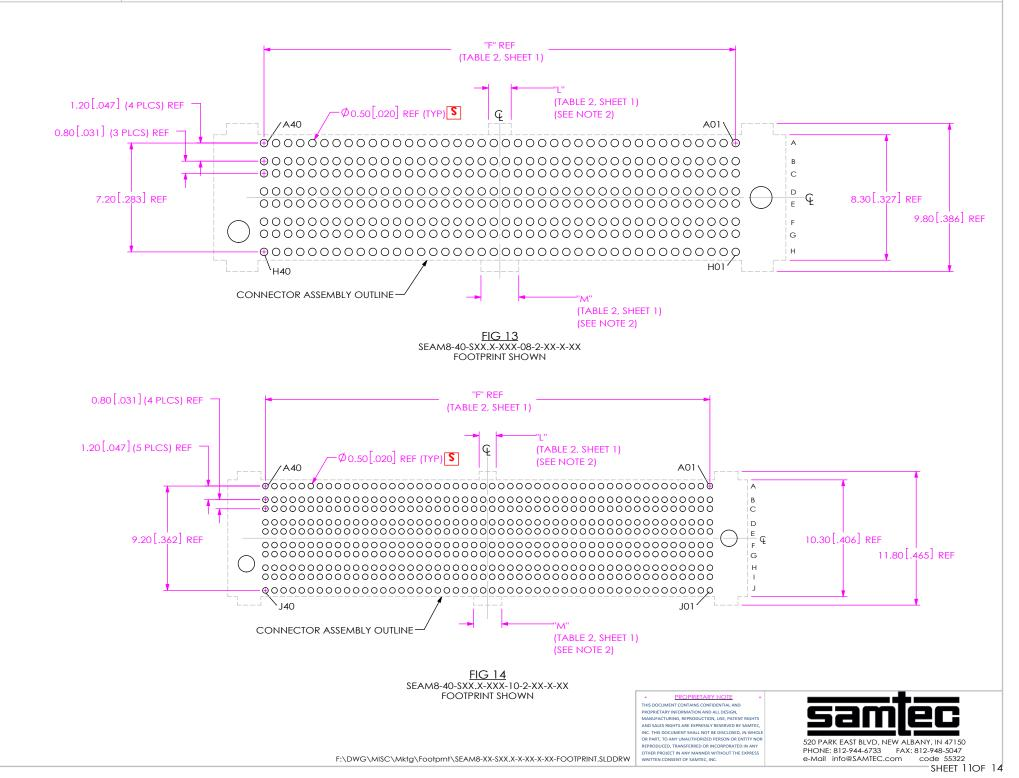
NOTE: STENCIL TO BE 0.127 [.0050] THICK. 1.073[.0422] (TYP) (TABLE 2, SHEET 1) 0.927[.0365] (TYP) -Ģ Ø0.627[.0247] (TYP) -'A' 0.80[.031] (TYP) FIG 10 SEAM8-XX-SXX.X-XXX-XX-2-XX-X-XX STENCIL SHOWN ALL DIMENSIONS ARE SYMMETRIC ABOUT THE CENTERLINE. APERTURES TO BE OFFSET AS SHOWN Ø0.50[.020] REF [PAD] •Ø0.627[.0247] REF [APERTURE] DETAIL 'A' SCALE 10:1 TABLE 4 (TYPE 2 SOLDER) No. OF ROWS "D" 3.073 [0.1210] -04 THIS DOCUMENT CONTAINS CONFIDENTIAL AND -06 5.073 [0.1997] PROPRIETARY INFORMATION AND ALL DESIGN. ANUFACTURING, REPRODUCTION, USE, PATENT RIGHTS -08 (SEE NOTE 3) 7.073 [0.2785] AND SALES RIGHTS ARE EXPRESSLY RESERVED BY SAMTEC NC. THIS DOCUMENT SHALL NOT BE DISCLOSED, IN WHOLE -10 (SEE NOTE 3) 9.073 [0.3572] OR PART. TO ANY LINAUTHORIZED PERSON OR ENTITY NOR 520 PARK EAST BLVD, NEW ALBANY, IN 47150 PRODUCED, TRANSFERRED OR INCORPORATED IN ANY PHONE: 812-944-6733 FAX: 812-948-5047 OTHER PROJECT IN ANY MANNER WITHOUT THE EXPRESS WRITTEN CONSENT OF SAMTEC, INC. e-Mail info@SAMTEC.com code 55322

SHEET 9 OF 14

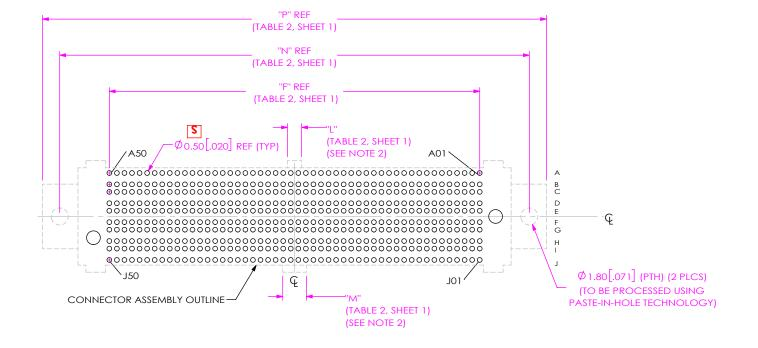
RECOMMENDED PCB LAYOUT FOR SEAM8-XX-SXX.X-XXX-XX-2-XX-X-XX



RECOMMENDED PCB LAYOUT FOR SEAM8-XX-SXX.X-XXX-XX-2-XX-X-XX



RECOMMENDED PCB LAYOUT FOR SEAM8-XX-SXX.X-XXX-XX-2-GP-X-XX

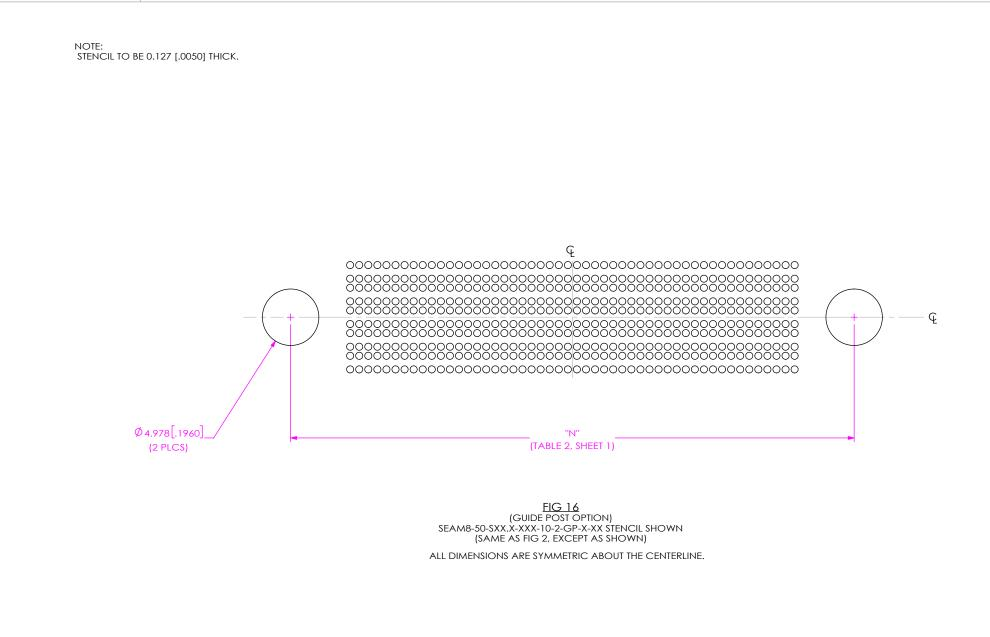








REVISION S RECOMMENDED STENCIL LAYOUT FOR SEAM8-XX-SXX.X-XXX-XX-2-GP-X-XX

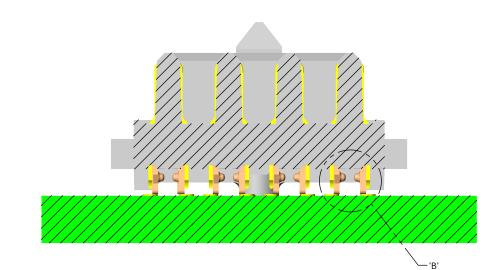




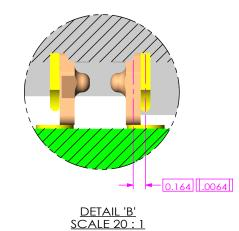


SHEET 13OF 14

RECOMMENDED PCB LAYOUT FOR SEAM8-XX-SXX.X-XXX-XX-2-XX-X-XX



BEFORE SOLDER VIEW SEAM8-XX-SXX.X-XXX-XX-2-XX-X-XX ASSY SHOWN



PROPRIETARY NOTE THIS DOCUMENT CONTAINS CONFIDENTIAL AND PROPRIETARY INFORMATION AND ALL DESIGN, MANUFACTURING, REPRODUCTION, USE, PATTUR RIGHTS AND SALES REN'TS ARE COVERSITY RESERVICE OF SAMATIC, INC. THIS DOCUMENT SHALL NOT BE DISCLOSED, IN WHOLE OF PART, TO ANY UNALTHRORIZED PRESON OR ENTITY NOR REPRODUCED, TRANSFERRED OR INCORPORATED IN ANY OTHER PROJECT IN ANY MANNER WITHOUT THE DRPASS WITTEN CONSENSITY OF SAMATIC, INC.



520 PARK EAST BLVD, NEW ALBANY, IN 4/150 PHONE: 812-944-6733 FAX: 812-948-5047 e-Mail info@SAMTEC.com code 55322

SHEET 14OF 14